

Scorecard Guide

Export Express

Insights to Accelerate International Expansion



Our Mission: Help Manufacturers "Spend time **Selling** to Distributors versus **Searching** for Distributors"

Sell to 96 Countries

Looking for new customers and distributors in international markets? Export Solutions' distributor database covers more than 9,700 distributors in 96 countries. Our database features extensive coverage of leading food, confectionery, and beverage distributors. New! Export Solutions' retailer database now tracks 2,950 retailers in 96 countries. Order now at www.exportsolutions.com.

In This Issue

Page 2
Distributor Market Review

Page 3
Distributor Capability Assessment

Page 10 Customer Relationship Assessment

Page 19
Ten Questions:
Developing your Cooperation Model

Page 23
Field Sales – Capability Assessment

Page 31 FAQ's – Retailer Database

Page 36
Cost Calculation Assessment

Page 38
Preferred Supplier Scorecard

Page 48
Introduction to Export Catalyst

Scorecard: What's Measured is Treasured!

Export development has evolved from opportunistic shipments to foreign countries to strategic brand building. This requires a new level of business management for companies desiring to take their international business to the next level. The distributor community experienced radical changes, with a big gap between "Best in Class" performers and old school traders who just buy and resell. Export Solutions' new guide provides valuable scorecards and templates to calibrate performance by your distributor teams.

Each distributor includes functional experts responsible for key account sales, brand management, logistics, and merchandising. Export Solutions' scorecards supply assessment templates analyzing performance across a minimum of fifteen key attributes required for succeeding in each area. All distributors claim good relationships with their largest customers. Our scorecard provides metrics to calibrate distributor effectiveness at translating buyer contacts into tangible results.

Establishing a network of strong distributors is "job one" for most export



managers. Our scorecards provide a practical methodology to recognize your top distributor performers as well as underachievers who impact your ability to achieve your own personal targets. This guide shares detailed criteria for evaluating potential new distributors .

A listing map is the one form required for each country. This chart captures authorized listings by sku at the top 8-10 customers in each country. Companies record sales at the moment they secure in-store placement. Listing maps focus and track this essential element in the store coverage cycle. Coming soon: Export Solutions' Retailer Database tracking 2,950 retailers in 96 countries, including store counts by customer.

Greg's Guidance

- ✓ Distributor respects what the principal inspects.
- ✓ KPI's separate boardroom promises from retail reality.
- ✓ Listing map: critical one page road map for every country.
- ✓ Good news travels fast. Bad news travels sloooooowly.
- ✓ The shelf doesn't lie!

Distributor Market Review

Criteria	Rating	Evaluation Factors
Shipment Results		Overall growth for our industry in your market? Distributor company wide sales performance (all brands)? Distributor sales results for my brand? Change vs. benchmarks?
Brand Performance		Key brand performance versus overall category. Shipment growth, market share, weighted distribution. New item success.
Key Account Results		Results at top 3-5 accounts (or channels). Improvements: new items, shelf presence, merchandising. Are we getting "fair share" of retailers growth?
What Worked?		Strategies or performance that achieved results. Ideas that delivered incremental sales.
Key Issues?		Problems or barriers to achieving results. Pricing, investment, competition.
People		Performance by key people touching our business. Organizational changes? Who made a difference?
Financial		Distributor's financial health. Planned investments. Efficiency opportunities in Partnership.
2024 Requirements		Resources required to achieve 2024 shipment expectations. Critical activities, timelines, changes to structure/plan.

Greg's Ten Tips

- 1. Good news travels fast and bad news travels slowly
- 2. If you want to know what's really going on, spend a day visiting stores
- 3. Pick up the phone and call a friend or business partner versus email
- 4. Be positive. Think, "why not?"
- 5. Results are directly proportionate to your investment: Marketing, People, Focus, Time
- 6. A distributor (or Broker) "respects" what the Brand owner "inspects"

- 7. Shipment numbers rarely lie
- 8. Put it in writing
- 9. If two people agree on the principle of a deal, you can usually work out the financial terms
- 10. There is more in common with industry practices across the globe than differences. Brand owners everywhere desire more shelf presence and retailers demand more discounts. Recognize the differences, but focus on the universal requirement for superior products, marketed at a fair price.

Distributor Capability Assessment

Export Solutions established 15 assessment criteria to identify "Best in Class" performers as well as "under achievers." Many distributor relationships extend 10 years or more. Is your distributor network still a "good fit" for your current business requirements? Template can also be used as New Distributor Reference Check form.

Assessment Criteria	Rating: (10 = Best)
Category Expertise/Critical Mass	
Focus/Time Dedicated to your Business	
Joint Business Plan Development, Execution, Delivery	
Alignment with Brand Owners Vision. Relationship.	
Cost to Serve (fair margin, extra costs)	
Assortment/Shelf Space	
Promotion Creativity, Effectiveness, and Efficiency	
Key Account Relations (Senior level, buyer)	
Leadership/Owner (engaged & committed to us?)	
Brand Manager (seniority, clout, creativity)	
Multi Channel, Multi Regional Coverage	
Financial Stability, Payment Record	
Supply Chain Management & Forecasting	
Problem Solving: rapid response?	
Sales Results versus Budget, Market, Category (CY, PY, 3 Years)	

Export Solutions Distributor Assessment Grid

Criteria (weighting)	Rating	Evaluation Factors
Corporate Credentials 30%		Size, sales force, logistics, # employees. Reputation (reference check existing brands). National coverage. Multi-channel coverage.
Category Expertise 20%		Sells brands in my category. Shelf space for existing brands. Current brands selling to target retailer. Category analysis and insights.
Brand Building 15%		Ideas to build or launch my brand? Marketing plan, cost, timing. Success stories.
Cost to Serve 15%		Fair, transparent model relative to size of business, brand investment, and work required.
Enthusiasm for My Brand 20%		Advance preparation, CEO involvement. Follow-up on commitments. Alignment with your vision.
X Factors: People, Admin., Professionalism, etc. +/-		CPG/FMCG background for leaders. Efficiency of scheduling meeting. Office environment. Do you enjoy the people?



Rating System

Rating	Score
Excellent	5
Very Good	4
Average	3
Fair	2
Poor	1



Contact Greg Seminara at (001)-404-255-8387 to discuss your distributor search project.

www.exportsolutions.com

How to be Distributor of the Year

Assessment Criteria	Considerations	Rating: (10 = Best)
Results vs Plan, Market, Category	• Reliable, 5 to 10% + growth	
Retail Store Conditions	Brand presence exceeds market share	
Brand Manager	• "A" player, dedicated resource	
Cost to Serve	Fair margin, based upon size, complexity	
Omni Channel	Channel teams, e-commerce focus	
Fun	Do you enjoy the people, country?	
Financial	Prompt payments, accurate billbacks	
Problem Solving – Response Time	Same day service, sense of urgency	
CEO	• Loves your brand, engaged	
Pioneers New Business	From concept to cases	
Supply Chain Management & Forecasting	Accurate, efficient	
Customer Relations	Senior access at top retailers	
Category Knowledge	Viewed as expert by buyers	
Profitable Partner	Sells profitable cases	
Analytical Skills: Shipments, Nielsen	Trends, opportunities, plan	
Team (Finance, IT, Logistics)	Cross functional expertise	
Digital Savvy	Social Media team, pioneers new tools	
Reporting	On time, complete, accurate	
Best Practices	Creative idea source for other markets	
Cultural Alignment	Perfect fit with brand owner's vision	

Export Manager Report Card

Assessment Criteria	Considerations	Rating: (10 = Best)
Annual Plan Development, Execution, Delivery	Aligned, reliable, committed	
Export Experience – Food/Consumer Products	• New to 20 years +	
Ability to Influence Distributors	Focus on your priorities	
Pioneers New Business	From concept to containers	
Work Ethic	Office time vs. overseas trips?	
International Citizenship	Language skills, cultural alignment	
Category Knowledge	Viewed as expert: buyers, distributors	
Business Leadership	Partners with internal functions	
Distributor Relationships	• From sales reps. to owner	
Thought Leadership	Creates and shares best practices	
Export Strategy	Logical vision and road map	
Profitable, Sustainable, Exports	Sells profitable cases	
Retail Store Conditions	Brand presence vs. market share?	
Brand Building – Promotions	Creativity, effectiveness, efficiency	
Problem Solving – Response Time	Same day to one week?	
Customer Relations	Senior access at top retailers	
Analytical Skills: Shipments, Nielsen	Trends, opportunities, plan	
Digital Savvy	• E-commerce, social media	
Supply Chain Management & Forecasting	Accuracy and efficiency	
Results vs Budget, Market, Category (CY, PY, 3 Years)	• Flat to 10% +	

"The Right Way" - New Country Launch

Retail buyers and distributors are receptive to brand launches from multinationals. Why? Multinationals succeed, as they introduce new products "The Right Way." Export Solutions recaps 30 components of launching "The Right Way." Exporters create magic with limited budgets! Winners check as many boxes as possible on "The Right Way" scorecard.

Product	Retailer
☐ Meaningful innovation – not "me too"	☐ Boost category sales, margin, and profit
☐ Consumer market research insights	☐ Syndicated data (Nielsen) – category facts
☐ Technical confirmation of product differentiation	☐ Invest in retailer "push" programs
☐ Reasonable retail price – premium (not sky high)	☐ 4-6 high value promotional events per year
☐ Test market results – similar country or retailer	☐ Retailer VP, distributor CEO at intro call
Marketing	Excitement
☐ 360 marketing plan: TV, in-store, social, PR	☐ Launch party – memorable location
□ Sampling	☐ PR, social media, trade press
□ Social media	☐ Celebrity endorsement
☐ Displays: end of aisle and shelf blocks	☐ Distributor sales contest
☐ Special offers – retailer fliers	☐ Donation to local charity
Team	Scorecard
☐ Distributor – best in class, category expert	☐ Year 1: invest; year 2: break even; year 3: profit
☐ Local manager – launch oversight	☐ Sales volume (retail sell-out)
☐ Marketing, social media, PR agencies	☐ Market share
☐ Brand/technical resource from headquarters	☐ Retail availability (weighted distribution)
☐ Total distributor engagement: reps. to CEO	☐ Year 2 commitment and enthusiasm

Searching for New Distributors?

Export Solutions makes life a little easier for more than 3,000 export managers. Our time saving distributor database serves as a "helper" for identifying more than 9,700 qualified, local brand builders in 96 countries.

Search by Country, Category, or Country of Origin

Local Experts

Distributor Coverage

 Asia:
 2,089

 Europe:
 3,322

 Latin America:
 1,676

 Middle East:
 974

 USA/Canada:
 1,580

Category Experts

<u>Distributor Coverage</u>

Candy/Snack: 2,876 Ambient Beverage: 1,806 International Foods: 3,577 Health & Beauty: 1,927 Natural Foods: 898

Country Experts

Distributor Coverage

European Brands: 3,322
German Brands: 666
Italian Brands: 1,484
UK Brands: 723
USA Brands: 1,266



"Select Your Distributors,
Do Not Let Your Distributors Select You"

www.exportsolutions.com



Distributor E-Commerce Scorecard

E-commerce development and digital marketing expertise is a top priority. International distributors must establish a plan and demonstrate patience. Are your distributors e-commerce leaders, performers, or laggards?

Assessment Criteria	Considerations	Rating: (10 = Best)
Distributor CEO Commitment	Investment, engagement, and patience	
E-Commerce as Percent Total Sales	How big is e-commerce for distributor?	
E-Commerce 2023 Growth Rate	• Results: 2024 trends? 3 year CAGR?	
2024 E-Commerce Growth Objective	Benchmark versus overall country growth	
E-Commerce Team	Dedicated? Experience? "A Players?"	
E-Commerce Analysts	Dedicated or shared?	
Digital Marketing Manager	Experience? Budget? Examples?	
Logistics: Fulfillment Capability	Solution to deliver by unit?	
Top E-Commerce Customers	Coverage, penetration?	
Amazon: Treated as Key Account?	• 2023 sales, trends, items listed	
# Items Sold: Your Brand	Listed items at major retailer like Amazon	
# Items on Page 1 or 2: Your Brand	• Listed items on page 1 or page 2?	
Your Brand Share: Page 1 or 2	Category share of items on page 1 or page 2?	
Category Sales Ranking: Your Brand	Sales rank for key items	
# Customer Reviews: Your Brand	Total number of reviews for your brand	
# Positive Reviews: Your Brand	Number/percent of 4 and 5 star reviews	
Reputation Management	Responsiveness to consumer feedback	
Percent Third Party Sales: Your Brand	Sales trends through 3rd party merchants	
Special Packs	Capability to create e-commerce packs	
Pricing: E-Commerce vs. Retail	Pricing equilibrium: retail and e-commerce	

Customer Relationship Assessment
All distributors claim strong relationships with their biggest customers. Below is Export Solutions' template for evaluating distributor key account relationships. Best way to evaluate distributor relationships? Your company's market share and volume growth at the customer versus the balance of the market!

Assessment Criteria	Rating: (10 = Best)
Distributor viewed as an important supplier to the retailer/buyer	
Open to bringing brand owner to customer meetings.	
Ability to schedule buyer meetings outside the office.	
Can negotiate discounted listing fees and other program costs.	
Pricing: access to price coordinator. Ability to make changes.	
Shelf: access to decision maker. Space in excess of market share.	
Merchandising Flier/Catalog: Ability to get prime feature space.	
Relationship/access to retailer owners, senior executives.	
Problem solving: rapid response? Emergency orders etc.	
Payment terms.	
Access to retailer movement data.	
Category captain or "advisor" for my category.	
Vendor awards?	
Knowledge of retailers systems. "How to get things done."	
Sales results versus overall market and retailers internal growth.	

Exporter Data Sheet

What Distributors want to Know about Your Company

New Business Opportunity: (Company Name/Country)

Key Contact:		Telephone:	
Web Site:		Email:	
Founding Date:		Ownership:	
Annual Sales:		Total Employees:	
0-\$50 million	\$50 million - \$250 million	\$250 million- \$1 billion	\$1 billion +
% Sales International:			
0-10%	10-25%	26-50%	50% +
Exporter Classification/De	scription:	(#1-10, based upo	on Export Solutions' scale)
Core Product Range:			
Unique Selling Point:			
Market Share:			
Home Country:	Country A:	Country B:	Country C:
Current Business in Distributor's Country:		Yes/No:	Size \$:
Current Customers (Distributor's Country):			
Investment Model: Listing Fees*: Yes/No		*average \$35 per item,per store	
Trade Promotion Budget:	Dead net price:	10% of sales:	Mass:
Marketing:	Digital:	Sampling:	360 degree:
Ambition/Size of Prize:	Sales:	Market Share:	
Year 1			
Year 2			
Year 3			

Export Express

Export Distributor Data Sheet: (Distributor Name)

Key Contact:	Telephone:		
Web Site:	Email:		
Annual Sales:	Total Employees:		
Employees, by Function:			
Key Account Sales Logistics	Marketing	Merchandising	
Company Owned Warehouse:	Yes	No	
If Yes Warehouse Size:	Location:		
Channel Coverage (percent sales by channel):			
Supermarket Convenience	Foodservice	Other	
Top Five Manufacturer Clients:			
Company Name Brands Rep	presented	Years Service	
1			
2			
3			
4			
5			
Manufacturer references:			
Company Name Contact Name	Contact Telephone	Contact Email	
1			
2			
3			
Why are you interested in distributing our brand?			
Why is your company the best candidate to represent our brand in the market?			
Feel free to attach your company credentials presentation.			

Export Solutions recommends creating your own one page Export Distributor fact sheet template. Insist that all candidates complete the template 100 percent prior to a phone interview or trade show meeting. Pay particular attention to the annual sales number, brands represented and manufacturer references. Qualified candidates will enthusiastically complete these sections. "Pretenders" or time wasters will leave these sections blank or disappear saving you time and money!

Are Distributors Interested in Your Brand?

I have conducted hundreds of distributor interviews for multinational companies: P&G, Nestle, General Mills, Duracell, Lindt, Tabasco, Barilla, J&J, etc. Distributor candidates all claim enthusiasm and high interest in your brand. See Export Solutions' checklist of clues to measure true distributor interest level.

	High Interest	Low Interest
Email Response	Immediate reply	Delayed or no reply
CEO Engagement	Active participation	Delegated to middle management
Scheduling Meeting	Flexible and easy	Difficult. Conflicts.
Airport/Hotel Pick-Up	Offers to pick you up	Take a taxi!
Meeting Presentation	Tailored. Prepared for you.	Standard presentation
Category Research	Obtains data	None
Competitive Review	Shares photos: store sets	Informal comments
Store Visits	Organized/led by CEO	Office meeting only
Samples	Obtains and tries samples	Waits for you
Team Participation	3-6 people at meeting	One person
Cell Phone	Shares private number	Email address only
Questions	Addresses key issues	No questions
Timeline	Meets due dates	Delays
Post Meeting Follow-up	Immediate and frequent	None
Proposed Plan	Detailed and fact based	Brief topline
Results	Winner	Second place?



America's Favorite Brands

20 Companies | 200+ Top Brands | \$85 Billion Combined

Executive Board

Export Solutions

Greg Seminara, CEO

Smucker's

Danny Berrios, President Emeritus

Sun-Maid

Carsten Tietjen, President

Campbells

Julio Gomez, Vice-President

Church & Dwight

Arun Hiranandani, Vice-President Elect

Ferarra Candy

Daniel Michelena

Kao USA

Julie Toole

Mizkan

Noel David

Advisory Board

Bazooka Candy

Santiago Ricaurte

Edgar Fernandes

Blue Diamond

Bush Beans Dave Bauman

Chobani Edgar Salazar

Duracell

William Vera

Dennis Baez

Heartland

Idahoan

Ryan Ellis

Johnsonville Sausage

Andy Renner

Reynolds

Brent Falvo

General Mills

Cory Bouck

KDRP - Motts

Tabasco

Megan Lopez

Billy Menendez

Welch's

Marc Rosen

Connect | **Learn** | **Share** | **Grow**

View our activities for export managers — www.usafoodexport.com

Can We Help You?

Distributor Search Helper for:







Your Logo Here

















Recent Distributor Search Projects

Asia	Europe	Middle East	Latin America
Australia	Germany	Israel	Argentina
China	Ireland	Kuwait	Brazil
Indonesia	Netherlands	Qatar	Colombia
Japan	Nordics	Saudi Arabia	Costa Rica
Malaysia	Spain	UAE	Ecuador
Philippines	United Kingdom	North America	Mexico
Singapore	Africa	Canada	Panama
South Korea	South Africa	United States	Peru



Call the Export Accelerator!

Contact Greg Seminara at greg@exportsolutions.com to discuss your business development project.

www.exportsolutions.com

What Makes a Great Distributor CEO?

CEO Assessment	Considerations	Rating: (10 = Best)
Achieves Joint Business Targets	Committed and dependable.	
Dedication to Your Business	Knows details. Visits your HQ.	
Willing to Invest	People, technology, brand building.	
Strong Customer Relations	Senior contacts at top retailers.	
Relationship With Brand Owners	• From export manager to CEO.	
Response Time	Same day to one week?	
Thinks Like A Marketer	Creative, brand building ideas.	
Frequent Visits: Retail Stores	Good grasp of retail conditions.	
Problem Solving	• "Hands on," responsive.	
Compound Annual Growth Rate	• Flat to 10% or more.	
Cost to Serve Transparency	Detailed understanding of costs.	
Celebrates Team Success	Awards, promotions, raises.	
CPG/FMCG Background	Senior level external experience.	
Years of Service	• New to 20 years or more.	
Local Industry Leader	High profile in community.	
Work Ethic	Office time vs. overseas trips?	
Information Technology (IT)	• Invests in "best in class" IT.	
Ethical and Trustworthy	Principled, respected partner.	
Respects Manufacturer's P & L	Sells profitable cases.	
Relationship: Entire Team	Finance, logistics, adminstration.	

Year One Scorecard Example

Brand owners and distributors enter new relationships with great expectations.

Most partnerships succeed, but some under deliver leaving both parties disappointed.

Export Solutions Year One scorecard helps both parties align on KPI's.

Objective	Goal	Results
Shipments to Distributor		
Distributor Sales to Customers		
Top 5 Customers		
Region: Sales Split by Area		
Channel: Sales Split by Channel		
Market Share		
Listings: Top 5 Customers		
Retail Pricing		
Shelf Positioning		
Shelf Space		
Sampling		
Social Media		
Displays		
Manufacturer Investment		
Brand Manager Performance		

Export Accelerator



Why have Barilla, Pringles, Nature Valley, Starbucks, Duracell, Nestlé, Tabasco, Pepperidge Farm, and other leaders used Export Solutions as a distributor search consultant?

- Powerful distributor network: owner of industry database 9,700 distributors 96 countries
- Professional 10 step due diligence process
- Results! We make Export Managers' lives easier!

Contact Us for Distributor Search Help in 96 Countries



Greg Seminara • greg@exportsolutions.com "Spend time Selling to Distributors versus Searching for Distributors"

Ten Questions: Developing your Cooperation Model

1. Size of the Prize

What are the distributor's year one and year three volume estimates? How big is the category? Is the category growing?

2. Key Account Listings

What listings can we achieve in year one? Who will be our biggest customers? Will there be differences in retailer acceptance by region or channel?

3. Trade Reaction

What will retailers like about our brand? Any potential barriers? Which retailers will be most challenging?

4. Brand Manager

Who will be our primary point of contact? Experience level? Workload?

5. Marketing Investment

What budget is requested to achieve our mutual shipment objectives? Who pays for marketing costs? Which costs are split?

6. Currency Fluctuation

What assumptions are made in your price calculation? What happens if the currency fluctuates more than 5 percent in either direction? How do you handle price increases?

7. Distributor Margin

What is your distributor margin? What services are included? Any other fees or regular costs if we work together?

8. Trial and Repeat

What strategies are required to generate consumer trial and repeat purchase? What works? How do you conduct post-promotion analysis and measure payout and success?



9.Focus

Where will our company rank in terms of volume contribution to your overall business? How will we secure share of mind during our critical first year?

10. Issues

What are the biggest issues we will face? Barriers to success? What must happen to win?

Talk to an Expert

- International Strategy Road Map
- Fix Problem Markets
- Entry Plans
- Find Distributors in 96 Countries
- Export Workshops
- Motivational Meeting Speaker





Contact Greg Seminara at (001)-404-255-8387 to discuss your business development project. www.exportsolutions.com

What Distributors Want to Know?

Strong distributors are overwhelmed by calls from brand owners looking for new partners. Distributors assess each opportunity carefully, as any new brand must add incremental sales and profits and not distract from priorities from existing brands handled. What is the "size of the prize" for the distributor?

Assessment Criteria	Facts	Rating (10 = Best)
Your company: size/ reputation		
Existing business: sales in distributors country?		
If zero "current sales," what is realistic expectation?		
Brand's USPyour point of difference/innovation?		
Size of investment plan: Marketing and Trade?		
Potential distributor revenues? margin?		
How does the product taste? (or peform)		
How attractive/compliant is the packaging?		
Pricing relative to category?		
Brand success story in an adjacent country?		
Competition intensity in category?		
Brand range complexity? Product shelf life?		
Local market research? Syndicated data?		
Will brand invest in marketing and social media?		
Will this be a tough product to launch?		
Can we grow with the brand owner?		
Your brand: core distributor category or adjacency?		
Will the export manager be good to work with?		
Will we be proud/excited to represent this brand?		
What is the "size of the prize?"		

Brand Manager Assessment
Your distributor Brand Manager represents your key day to day contact. Successful Brand Managers are good partners and deliver results, not excuses. Is your Brand Manager an experienced veteran or new hire (rookie)?

Assessment Criteria	Rating: (10 = Best)
Years industry / distributor experience	
Years sales/commercial experience	
Reports to owner or senior leadership team	
Workload: dedicated or shared with many brands	
Responsiveness: gets things done quickly!	
Category knowledge: technical, competition	
Analytical skills: shipment trends, Nielsen data	
Problem solving	
Develops creative promotions	
Reports: accurate and on time	
Enthusiasm for your company and the business	
Participation on customer calls, store checks	
Forecast accuracy	
Influence distributor team: focus on your priorities	
Delivers/exceeds shipment objectives	

Field Sales – Coverage Frequency Template

Retailer	#/Stores	Daily	Weekly	Bi-Weekly	Monthly	Never
Sample Chain	200	0	50	100	40	10

Country Listing Map – USA Example*

"Required Template for Every Country"

Retailer	Stores	Sku 1	Sku 2	Sku 3	Sku 4	Sku 5	Comments/Plans
Walmart SC	3,560	х	х	х			Sku 1, 2, 3 stocked at only 2,000 Supercenters
Costco	605					Х	Special sku 5 for Costco
Kroger	2,723	х	х	х	х		Category Review March
Albertsons	2,278	х	х	х			New shelf set
Publix	1,360	х	х	х			BOGO Ad November
Ahold-FL	2,051	Х	х	х	х		New sku 4 listing
HEB	350	х	х	х			Category Review March
Meijer	266	Х	х	х	Х		Holiday Display Program

^{*}Instructions: List top 10 customers for every country. List all your key SKUs (items).

[&]quot;X" indicates item stocked at customer. Blank space represents a distribution void.

Field Sales – Capability Assessment

Number of sales offices (list locations)	
Total field sales representatives (or merchandisers)	
Number of sales reps outside capital area	
Number of field sales supervisors	
# Full time representatives vs. # part time	
Average years of service: representatives	
Average stores per representative	
# stores visited per day	
Average time spent per store, per day	
Do you have multiple reps visiting each store?	
# SKUs handled per sales rep	
# priorities per store visit	
# sales reps with laptop or tablet	
# sales reps with phone with reporting capability	
Compensation: percent fixed vs. variable?	

Who Is My Team?

Big distributors feature large teams with strong capabilities.

Manufacturers want to know who is their functional contact and how much time do they dedicate to my business?

Function	Distributor Contact	Title	Email	Phone (Mobile)
Senior Management (Owner/MD)				
Marketing Manager				
Sales Manager				
Brand Manager				
Field Sales Manager				
Digital Marketing				
Finance				
Supply Chain				
Purchasing (order placement)				
Accounts Payable				
Compliance/ Registration				
Customer Service Manager				

Logistics-Distributor Capability Scorecard

Many retailers supply their distributors with service level scorecards. Our distributor's performance demonstrates their reputation as a reliable supplier to important customers. Benchmark results vary by country, reflecting unique requirements to serve local customers.

Assessment Criteria	Capability – Results
Warehouse: Distributor owned or outsourced to third party?	
Trucks/vans: Distributor owned? How many, by type?	
Warehouses: Locations, size, pallet positions, temp.controlled?	
Special pack services: Stickering, promo packs, repack?	
Average stock on hand: number weeks supply, by SKU	
Annual inventory turns	
Order lead time: capital city, rural regions	
Minimum order size: cases, value, avg. order size	
Perfect order rate, case fill rate, SKU fill rate	
On time delivery rate	
Monthly orders handled? Unique customers?	
Damaged goods: Percent of sales	
Vendor Managed Inventory (VMI) customers	
Can distributor ship less than case quantities?	
Logistic cost: percent of net invoiced cost	

Small Shops (Traditional Trade) – Capability Assessment

Assessment Criteria	Capability – Results
Traditional trade: percent of total distributor sales	
Dedicated traditional trade team? Structure?	
Top 5 principals: traditional trade	
# Vans and DSD trucks? Owned?	
# Traditional trade reps. Exclusive or shared?	
Sales rep. compensation (fixed/variable/bonus)	
Customer coverage, segmentation, frequency	
# Customers invoiced monthly	
Average order size	
# items sold per order	
# calls per day	
How do you establish call priorities?	
Measures/KPI's	
Retail reporting capabilities	
How do you drive traditional trade volume?	
Creative trade marketing ideas?	
Sub-distributors or wholesalers used?	
Cost to serve?	
New item launch process	
Traditional trade growth versus market?	

Foodservice/HORECA Capability Assessment

Assessment Criteria	Capability – Results
Foodservice: Percent of total distributor sales	
Dedicated Foodservice Team? Structure?	
Foodservice Channel Principals (list):	
Refrigerated/Frozen Warehouse/Delivery	
Chef on staff?	
# of Operator Calls (monthly)	
# Foodservice Sales reps. Chef background?	
Foodservice: Percent sales by segment:	
Hotels	
Restaurants: "High End"	
Restaurants: "Quick Serve"	
Catering, Canteens	
Institutions: Hospitals, Schools, Prisons	
Theaters, Stadiums, Theme Parks	
Airlines, Cruise Ships	
Bars, Pubs, Nightclubs	
Foodservice: Top 3 customers	
Trade Show Participation	
Creative Marketing: Menu Ideas?	
Tabletop/"Front of House" presence	
Foodservice Sub-Distributor Partners:	
Nutritionist, Food Technologist?	
Foodservice annual sales growth vs. overall market	

Buyer Performance Appraisal

When is the last time you considered how your category buyer was evaluated? Buyers defintely maintain a strict set of KPIs from their bosses. How is your new product pitch "Good for the Buyer?"

Buyer Assessment Criteria	Objective	
Category Sales	Increase category sales at higher rate than retailer growth: 3-5%?	
Category Sales per Square Foot	Increase category sales per square foot to higher level than store average.	
Category Profit	Increase category profits at higher rate than overall retailer profit growth: 5-10%?	
Category Profit Margin	Increase category margin to a level higher than total department profit margin.	
Category Share vs. Competitors	Higher share of total market category sales than retailer's share of overall market.	
Service Level to Stores	98% minimum service level. Out of stock level: 1% or less.	
Inventory Turns	Exceed industry average of 18.5 turns per year.	
Retail Prices	Maintain competitive retail prices, in line with chain's overall pricing position.	
Private Label Sales	Increase private label percentage of category sales. Increase private label sales at a higher level than overall category sales.	
Listing Fee Funding	Achieve assigned budget for incremental supplier payments including listing fees or equivalent.	
Trade Promotion Funding	Increase total category margin dollars through back margin, rebates etc.	
Retailer Marketing Programs	Supplier support behind retailer sponsored marketing programs.	
Performance of Ad/Display Features	Sales results of buyer allocated ad flier and display space.	
Assortment and Innovation	Offer variety versus duplication, while optimizing category sales.	
Terms Improvement	Improve terms and conditions: annual negotiations.	
Cost of Goods: Price Increases	Obtain best cost of goods. Fight price increases.	
Industry Leadership	Participate (or lead) external committees on industry development.	
Supplier Relations	Maintain positive relations with suppliers, particularly top 10.	
Community Relations	Build positive impressions for retailer through community support.	
Category Expert	Understand trends, product attributes, performance, and innovation for the category	

Export Reports: Format and Frequency

Every exporter requires certain reports to manage the business.

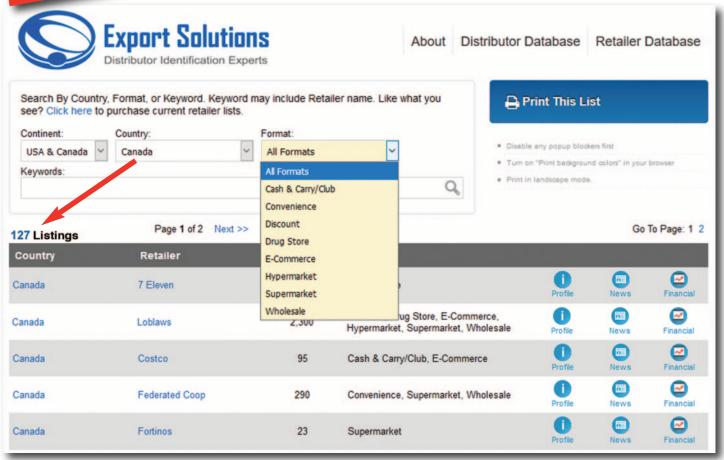
Productivity is enhanced when distributor focuses on selling activities versus compiling a stack of reports.

Everything functions better when reports are filed on a regular schedule.

Report	Description	Monthly	Quarterly	Annually
Distributor "Sell Out"	Distributor sales to customers	Х		
Sales Forecast	Rolling 90-180 days	Х		
Distributor Inventory	Weeks supply on hand, by sku	х		
Sales Versus Budget	Progress vs. annual objective	х		
KPI Dashboard	Coverage, Displays, Distribution, etc.	х		
Listing Map/Plans	Brand/sku authorization,by customer	Х		
Sales Promotion Calendar	Capture adjustments, and payout	Х		
New Product Launch Status	Acceptance by key customer	Х		
Category Review (Nielsen?)	Category trends		х	
Retail Price Survey	Top 10 customers		х	
Competitive Activty	New launches, innovation		х	
Distributor Credentials	Distributor "standard" presentation			Х
Credit Report	Financial update			Х
Distributor Value Chain	Factory gate to store shelf			х
Annual Business Plan	Agreed road map to achieve objectives			х
Retailer Business Review	Top 5 retailers			Х
List of Top 10 Customers	Plus your buyers name			Х



Retailer Search Made Simple Canada Example



Search by Country

Coverage: 96 countries and 2,950 retailers

Search By Format

Supermarket

Convenience

Drug Store

Natural Food

Club, Cash & Carry

Search by Retailer Name

Supplying profiles, store counts, formats, news and info for Top 100 international retailers plus all overseas branches

Combo Search

Example 1: Who are supermarket retailers in Canada?

Example 2: How many stores does Loblaws operate by banner, in Canada?

ORDER NOW!

FAQ's – Retailer Database

Why did you create the retailer database?

Export managers dedicate a lot of time to researching countries, retailers and preparing business plans. A standard KPI measure is tracking product listings for key customers. I believe that our industry could benefit from a global retailer database to instantly locate retailers and their store counts in 96 countries. The retailer database is a logical extension of our leading distributor database which has helped more than 3,000 companies build export sales during the last 10 years.

What is your geographic coverage?

96 of top 100 GDP countries worldwide. This includes most Asian, Middle Eastern, and European countries. Our database covers every country in the Americas. In Africa, we cover South Africa.

What is your format coverage?

Excellent coverage of chain supermarkets, hypermarkets, clubs, cash and carry, and convenience formats. Solid initial coverage of drug stores, natural food stores, and e-commerce channels. Our database does not cover DIY/hardware, toy, office, liquor, or sporting goods channels.

Retailer database: featured info

Profile – Retailers profile and link to their internet home page.

Formats – Retailer's stores segmented by format and banner.

We track supermarkets, hypermarkets, cash and carry, convenience stores, discounters, drug stores, natural food stores, and e-commerce retailers.

News – Latest retailers' news. In some cases (Asia), we substitute a link to the retailer's latest promotional flyer.

Financial – Many leading retailers are publicly traded. A link is provided to their latest financial results. We do not offer estimated financial information for privately held or family owned retailers.

How is your coverage of global retailers?

We offer total coverage for top 100 global retailers. This includes all of their branches and banners. Searchable! Use filters to research Walmart, Costco, Carrefour, Tesco, Metro, Casino presence by country. Database covers retailer's total store outlets as well as a breakout by banner and format.



What can I use the retailer database info for?

- Obtain an instant snapshot of an average of 24 retailers per country for 96 countries.
- Track presence of global retailers like Walmart, Carrefour, and Metro AG.
- Create country specific listing maps where distributors measure brand authorization by retailer.
- Conduct home office based international category reviews and price checks from retailers' e-commerce sites (not all retailers).
- Prepare annual reviews and reports with up-to-date information on leading retailers and channels.

Searchable

The database offers filters allowing you to search by country, format, or retailer name. You can also use a combination of filters for your research.

Can I get a free sample of the retailer database?

Sure! Check www.exportsolutions.com for a complete profile of United Kingdom retailers.

Do you provide retailer's annual sales or market share information?

Accurate annual sales information is available through the financial link for publicly traded companies. We do not provide estimated financial information for privately held and family owned retailers. Channel blurring occurs between supermarket, convenience, e-commerce, and even natural food operators. We do not provide market share due to difficulty to accurately isolate and define channel market share information, particularly with so many privately held retailers.

How accurate is the retailer data?

Export Solutions' retailer database is updated weekly, so information is highly accurate. Retailer names, web sites, and formats rarely change. This makes the database 99% accurate at the company level. New stores open every day, resulting in store counts that may be 95% accurate. We intend to update store counts on a regular basis.

How much does retailer database access cost?

An annual subscription to the retailer database is \$975. This supplies one year, unlimited access to more than 2,950 retailers in 96 countries. Special offers available for our distributor database customers. Note: special pricing for government trade organizations.

How do I access the retailer database?

Visit www.exportsolutions.com and click the retailer database page. You can place a subscription or individual continent (i.e., Europe) into a shopping cart. Register and check out via credit card. The process takes two minutes and we automatically send you an invoice.

About Export Solutions

Export Solutions was founded in 2004 and is based in Atlanta, Georgia in the USA. Export Solutions serves as a leading provider of business intelligence to the food and consumer goods industries. Our distributor database covers 9,700 distributors in 96 countries and has been used by more than 3,000 clients. Our *Export Express* newsletter has a circulation of 9,900 and is viewed as an important source of insights, strategies, and templates for international development. www.exportsolutions.com.

Export Lessons Learned TemplateWhy are Countries Leading or Lagging?

(Complete based upon your company performance)

	Leading Countries	Lagging Countries
Country Performance: Measure: sales per capita		
Brand Development: Measure: market share		
Biggest Opportunity Countries: Measure: category size/growth		
Promotion Effectiveness: Tactics creating incremental sales		
Distributor Performance: Measure: sales increase, commitment		

Country Segmentation - One Size Does Not Fit All

Strategic segmentation of export opportunities is "Job One" for export managers. Export Solutions divides countries into three groups: Strategic, Priority, and Opportunistic. This approach filters countries by "size of the prize" and investments required to win. The basic rationale is that a company should allocate different resources to develop a large country like Brasil, compared to a medium size country like Belgium versus the Bahamas or Bermuda. Too frequently, we see companies handcuff all markets to one export program, with common strategy, pricing, and investment models for all countries.

Country Segmentation				
	Country Profile	Investment Required	Business Model	Examples
Strategic (Focus)	Large Country (pop. 50mm +) High GDP High Category BDI Global Retailers High Complexity	Significant Investment in Brand support. Market Research Management Visibility	Local Office or Distributor or Joint Venture	Mexico China Brasil United Kingdom USA
Priority (Manage)	Mid size Country (pop. 10 mm+) High GDP High Category BDI Mid Complexity	Moderate investment in brand support. Managed by Export Manager	Distributor	Chile Australia Canada S. Korea/Thailand South Africa Spain Saudi Arabia
Opportunistic (Profit)	Profitable Opportunities. Low GDP Countries Low Complexity	Minimal/no investment in brand support	Distributor or Direct to Retailer	Caribbean Central America Middle East Africa

Segmentation Factors

Segmentation analytics will vary by company. Absolute population is just one factor warranting consideration. Other criteria include size of the category, proximity to your producing plant, as well as per capita spending power. For example, most USA based exporters sell far more to Puerto Rico, an island with 3.1 million people, than they do to China or Brasil. As a result, some USA brand owners place a strategic focus on the Caribbean Basin countries adjacent to the USA and process only occasional opportunistic shipments to complex countries such as China.

Mix of Countries

Most companies can dedicate focus on a strategic launch into only one or two "strategic" countries at a time. It's appropriate to create a growth plan aimed at a mix of Strategic, Priority, and Opportunistic countries.

Market Share Expectations

Your export road map should also be adjusted based upon your market share expectations for a select market. Generally, there are three scenarios for a brand to pursue.

Leader: Brand investment and innovation to become #1 in the category.

Player: Brand plans to compete effectively, obtaining a market share of 5% -20%.

Participant: Niche. Brand objective is incremental shipments with little/no investment.

Lessons Learned

Calibrate expectations to investments in brand support and management oversight. Everyone wants to be a category leader or player. To achieve this lofty status, you need to conduct local market research, innovate, maintain competitive pricing, invest in marketing, and align with a strong sales team just as you do in your home market. Projects fail as certain brands want category leadership but invest only to "niche" levels.

How to Excite Buyers – New Product Checklist

Retail buyers are challenged to maximize profits and sales from every available inch of shelf space. Every new item accepted must improve on the performance of the brand currently occupying that space. Buyers are overwhelmed by new product offerings, all with ambitious promises. Improve your chances of success by incorporating Export Solutions' 10 point check list on how to excite your category buyer about your new product.

Buyers: New Product Assessment			
	High Interest	Low Interest	
Category Opportunity	Large or high growth	Declining or niche	
Brand Owner	Multinational or proven local. Category expert	New foreign supplier or start-up	
Innovation	Something new, supported by consumer research	"Me too" product	
Profit Margin	Enhance current category margin	Equal to or less than current category margin	
Sales	Generates incremental sales	Cannibalizes existing sales	
Marketing Investment	Sampling, social media, PR	None	
Trade Programs	Invests in retailer "push" programs	Periodic discounts/rebates	
Brand Track Record	Successful at other local retailers	Unproven in the country	
Terms/Conditions	Attractive deal structure	Typical terms/conditions	
Representation	Dependable local distributor	Small, niche entrepreneur	

Export Strategy Road Map Template

Countries Brands Partners	
What are your business ambitions for the time period?	
What factors have contributed to export success? What situations have led to export disappointments?	
What countries represent your top 20% performers? Why? What countries represent your bottom 20% performers? Why?	
What is your competitive advantage? Why is your brand unique versus international competitors?	
What are the biggest export opportunities for your company?	
What represent high percentage, profitable opportunities?	
What is your investment model? Marketing, Promotion, People.	
What alternatives are available?	
One page plan defining Objectives, Goals, Strategy, Measures	
What activities are required to achieve desired results?	
What are realistic measures and benchmarks?	
Strategic Priority Opportunistic	

Strategy questions? Contact Greg Seminara at Export Solutions (001)-404-255-8387

Cost Calculation Assessment*

*Ambient grocery example: Higher margins – Chilled and Health & Beauty products

Assessment Criteria	Global Benchmark	Actual
Retailer: Everyday margin	35%	
Retailer: Back margin (rebates, discounts)	0-10%	
Retailer: Other margin (Damage, merchandising, central warehouse)	0-5%	
Total Retailer Gross Margin	25-50%	
Trade Promotion (Manufacturer)	5-20% of net sales	
Total Distributor Margin	15-35%	
Warehouse/Stickering	2-4%	
Delivery	2-5%	
Total Distributor Logistics	3-7%	
Key Account Sales	1-3%	
Brand Management	1-2%	
Merchandisers/Field Force	0-4%	
Total Distributor Sales Team	4-6%	
Administration	1-2%	
Finance and Collections	2-5%	
Overheads (office, IT, corporate)	2-5%	
Distributor Promotion Investment	0-10%	
Distributor Net Profit	2-5%	

Analyze: Your Contribution to Distributor Profit

Export Solutions: 20 Factors Driving Distributor Profitability

Assessment Criteria	Considerations	Result	Rating: (10 = Best)
Annual Sales Revenue	Percent total distributor sales		
Annual Margin Generated (\$)	Net sales times gross margin		
Distributor Percent Margin	• 10 percent to 50 percent		
Brand Owner Investment Level	Percent of distributor purchases		
Distributor Margin Re-Investment	Distributor promotion spending		
Category Adjacency	Distributor portfolio synergies		
Brand Market Share	Niche versus market leader		
Payment Terms	• Pre-pay versus 120 day terms		
Safety Stock Requirements	• Two weeks to four months		
Typical Customer Order	One case to full truck		
Shelf Life	• Two weeks to five years		
Case Cube/Case Cost	• "Low cube, high case cost best"		
# Brands/Items in Range	• "High sales, fewer items valued"		
Logistics/Storage: Temp?	Ambient versus chilled		
Damage/Expired Goods	• None to 20% of sales		
Category Competition	Niche to highly competitive		
Labor: Battle for Shelf Space	None to intense fight		
Brand Manager	Shared or dedicated		
Admin Requirements	Orders only to multiple reports		
Manufacturer Visit Frequency	Never to weekly		

Preferred Supplier Scorecard

Distributors deliver their best results for their favorite principals. How do you rank?

Supplier Assessment	Considerations	Rating: (10 = Best)
Annual Sales Revenue	Percent of total distributor sales	
Annual Profit Generated (\$)	Net sales times gross margin	
Years of Service	New to 20 years or more	
Compound Annual Growth Rate	• Flat to 10% or more	
Supplier Investment Level	• Zero to 25% of sales	
Celebrates Success	Awards, dinner, thank you notes	
Shares Best Practices	Serves as category expert	
Logistics Service Level	• Target 98% on time, complete orders	
Visits Retail Stores	Never to full day every visit	
Reimbursement of Billbacks	• 2 weeks to 3 months	
Senior Management Relationship	None to long term partners	
Export Manager Experience	New hire to 10 years or more	
Response Time	Same day to one month	
Supports Distributor's Ideas	Invests in local ideas	
Good on Customer Calls	Avoids calls to customer favorite	
Admin Requirements	Orders only to multiple reports	
Supplier Visit Frequency	Never to weekly	
Relationship: Entire Team	Finance, logistics, administration	
Respects Fair Profit for Distributor	Healthy distributor is profitable	
Achieves Joint Business Targets	Creates culture of success	

Does Your Distributor Network Need A Check Up?



Exporters manage distributor networks extending to 20, 50, 70 countries or more! Every company has a few distributors that under perform. "Under achievers" prevent us from attaining our personal objectives.

Distributor Network Check Up

- Independent assessment from Export Solutions
- Establish methodology for ranking Best in Class distributors and "Laggards"
- Supply strategies for recognizing top distributors and upgrading the bottom performers
- Benchmark external brands from your category
- Practical and "action oriented" approach

Export Solutions Can Help!

- Distributor Network Assessments
- Motivational Speeches
- International Strategy
- Find Distributors in 96 Countries





Contact Greg Seminara at gseminara@exportsolutions.com or (001)-404-255-8387.

www.exportsolutions.com

Distributor 2024: New Skills for New Times

Priority	Comments
E-Commerce	Treat as major channel, not niche.
Social Media	Hire digital marketing team, link with local influencers.
CEO Engagement	Regular Zoom calls with overseas brand owners.
Culture	Promote young, energetic spirit. Embrace change and new channels.
Category Specialization	Laser focus on core categories vs. products in every aisle of the store.
Training	Use Zoom tools for regular training events with brand owners.
Team	Hire under 30's for social media and e-commerce sales roles.
IT Investment	Upgrade platform: E-commerce, retail reporting, sell out data.
Cost to Serve	Measure profitability by brand and customer. Realign based upon 2024 reality.
Market Your Distributor Brand	Promote your distributor brand to leading companies in your core categories. Export Solutions can help!
Sampling	Aggressive investment in this A+ tool. Explore new sampling vehicles.
Brandscaping	Invest in a "Best in Class" web site. Create modern company profile.
Scorecard	Incorporate e-commerce metrics: Page 1 results, consumer feedback, etc.
Brand Managers	Reward creativity and marketing excellence, not paperwork completed.
Recipe	Promote meal solutions, not just brands.
Optimism	Be positive. Think, "why not?"
Results	Exceed expectations everyday.

Export Manager 2024: New Skills for New Times

Priority	Comments
E-Commerce	Treat as major channel, not niche.
Social Media	Create content library for distributors to "plug and play."
Management Engagement	Zoom with distributor leadership team: CEO, CFO, VP Sales, etc.
Culture	Promote young, energetic spirit. Embrace change and new channels.
Category Specialization	Share category trends. Deliver product innovation, not "me too."
Training	Use Zoom tools for regular distributor training events.
Team	Make your corporate functional experts available to your distributor team.
IT Investment	Upgrade platform: Brand portal, syndicated data, shipment status.
Cost to Serve	Measure contribution to distributor profit. Look at pricing and margin vs. agreement.
Marketing Your Brand	Invest to adapt your global marketing plan to local conditions.
Sampling	Aggressive investment in this A+ tool. Explore new sampling vehicles.
Brandscaping	Invest in a "Best in Class" web site. Robust export resource page.
Scorecard	Monitor pricing/assortment at retailer web shops. Incorporate e-commerce metrics in your distributor scorecard.
Brand Managers	Demand young digitally savvy brand managers.
Recipe	Promote meal solutions, not just brands. Look for co-promotion partners.
Optimism	Be positive. Think, "why not?"
Results	Exceed expectations everyday.

Launch Plan Proposal – Year One*

Brand Objectiv	e			
Volume:		Wtd. Distribution:		Share:
Consumer Mar	keting Activitie	S		
Activity 1. 2. 3.		Rationale		Cost
Trade Marketin	g Activities			
Activity 1. 2 3.		Volume		Cost
Listing Fees				
Customer 1. 2. 3.		# SKUs, Space, Promotion Support		Cost
Total Year One Volume		Total Year One Cost		Wtd. Distribution
Distribution Ac	hieved with Ab	ove Spend Leve	el	
Customer 1. 2. 3.	Stores	% Country	# SKUs	Volume (annual)

 $^{{}^*\!\}text{Feel}$ free to attach other pages to support your recommended launch plan.

Export Passport



Strategic Export Development Program



Distributor Search Challenge



- Some distributors are too big...
- Other distributors are too small!

Export Passport identifies Prime Prospect distributors that represent the Right Fit

Exporter Classification*

Туре	Description	Export Profile
10	Multinational	Strong market share everywhere across multiple categories.
9	Global	Multinational. Mix of leading countries and niche participation.
8	Category Champion	One core mass category. Strong performance globally.
7	Icon	Well known, niche leader. Global availability. Example: Tabasco.
6	Regional Leader	Strong share across one continent/region. Some export success.
5	National Hero	National treasure, #1 brand. Exports to homesick expats, tourists.
4	Player	Respectable share in home country. Opportunistic exports.
3	Participant	"Me too" product. Opportunistic exports. "Trader" / private label.
2	Challenger	Innovator. Some listings in home country. New to export.
1	Start-up	Trying to get traction in home country. Export "dreamer."

^{*}Export Solutions' classification system


Distributor Classification*

Stars	Title	Description	Prime Prospects
****	Champion	Massive distributor. Handles multinational/#1 brands across many categories.	Brand leaders. \$\$\$ marketing budgets. Exporter types: 6-10
***	Captain	Category Captain. Handles leading brands in one segment.	Category innovators/leaders. \$\$ marketing budgets. Exporter types: 5-9
***	Player	Mid-size distributor. Handles #2/3 brands or niche leaders across many categories.	Differentiated, premium brands. \$-\$\$ marketing budgets. Exporter types: 4-7
**	Participant	Respected local. Diversified product portfolio. Results equal to investment.	Flexible, challenger brands. \$ marketing budget. Exporter types: 2-4
*	Pioneer	Small distributor. Entrepreneurial, open to innovative new companies.	Start-up brands. "Pay as you go" marketing. Exporter types: 1-3

^{*}Export Solutions' classification system

Need more information? Visit www.exportsolutions.com.

Create Your Own Export Library





Export Strategy Guide



Distributor Search Guide



Export Handbook



Selling to USA Handbook



Distributor Management Guide



\$\$ Finance & Logistics





Idea Guide:

New World – New Business



Export Treasure Chest My Favorite Templates & Forms



People Power Strong Teams Build Great Brands



New Distributor Cooperation Model

All guides available free at www.exportsolutions.com.

Looking for a fresh point of view for your next event or training workshop?



Contact Greg Seminara at greg@exportsolutions.com



Introduction to Export Catalyst

- Your company has export footprint in most key countries
- Current distributors are adequate, but growth has slowed
- Good export team, but too much repetition of old strategies and inefficient promotions

Challenge:

Team requires new ideas to propel existing business to next level

Solution:

Export Catalyst stimulates new sales through innovative strategies for your current distributor network



Overview

Four Core Program Pillars

- 1. Distributor Segmentation: "Capabilities and Alignment"
- 2. More in the Store
- 3. People Power
- 4. Distributor Economics

Options

- Organize as a Work Session or Training Workshop
- Flexible Program: 1 day and 2 day options
- Additional modules: Strategic Export Development, Finding Best in Class Distributors, Selling to the USA, and 25 Export Problems (& Solutions!)

Looking for new sales from old markets? Contact Greg Seminara to schedule Export Catalyst

Export Catalyst Best Practices



Topic	Core Themes
Distributor Segmentation	 Distributor capability and specialization assessment Segmenting distributors: "leaders, performers, laggards" Motivating different classes of partners Distributor change management
More in the Store	 Defining a good store versus a bad store Trade promotion effectiveness: creativity, KPI's Culture change: managing in-store merchandising metrics Tool kit: listing maps, perfect shelf, etc.
People Power	 Distributor CEO/MD engagement in your business Distributor brand manager: veteran or trainee? Gaining support of total distributor team Your role: doctor, coach or babysitter? Creating brand champions
Distributor Economics	 How distributors make money Calculation Diagnostic: from factory to store shelf Analyzing your profit contribution to distributor organization Distributor profit centers

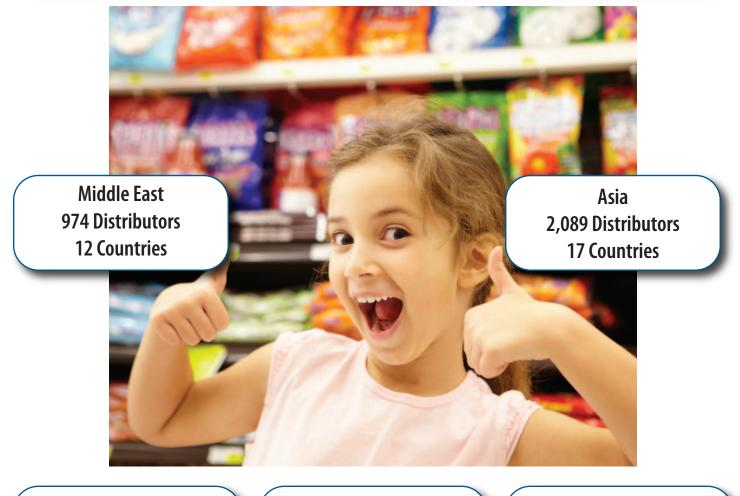
We've Got You Covered!

Distributor Database Coverage

Confectionery & Snack 2,876 Distributors

Ambient Beverage 1,806 Distributors

Gourmet & Ethnic Foods 3,577 Distributors



USA Importer/Distributor 654 Distributors

Latin America 1,676 Distributors

Europe
3,322 Distributors

9,700 distributors – 96 Countries

Subscribe now at www.exportsolutions.com

"Spend time *Selling* to Distributors versus *Searching* for Distributors"