

Export Treasure Chest

Export Express

Insights to Accelerate International Expansion



Our Mission: Help Manufacturers "Spend time Selling to Distributors versus Searching for Distributors"

About Export Solutions

Export Solutions is a leader in export development and distributor identification services for the food, beverage, confectionery and consumer goods industries. We've worked as consultants on more than 300 export projects in 96 countries and 5 continents. Our "sales oriented" approach focuses on practical solutions to get your product on the shelf in supermarkets around the world. For more information visit www.exportsolutions.com Export Solutions has helped more than 2,700 export managers "Spend time selling to distributors vs. searching for distributors."

In This Issue

Page 3
"The Right Way" — New Country Launch

Page 24 Country Segmentation — One Size Does Not Fit All

Page 34
10 Step Distributor Search Process

Page 42
Export Distributor Data Sheet

Page 48
Export Solutions
Distributor Assessment Grid

Pages 67-68 Category Review Template

Export Solutions' Favorite Templates & Charts

Export success has become complicated, with many requirements beyond a "handshake deal" with a promising distributor. Management demands a strategic plan guiding your export priorities. Finding strong partners must include an extensive due diligence process. Our annual plan cycle features a category review, price survey, and marketing proposal summary. Many export managers create templates to share information on these fundamental components of export development.

Why recreate the wheel?

Export Solutions is pleased to launch our 2022 Export Treasure Chest. This guide shares our most popular templates and charts all in one convenient document. These tools supply "best practice" formats for many aspects of building a strategic export business. Templates cover Country Segmentation, Distributor Search, In-Store Management and Business Planning.



Export Solutions publishes our Treasure Chest free as a service to our industry. Export Solutions philosophy is to serve as a trusted "helper" and friend to all in the global export community. Sharing our proprietary templates validates our proven distributor search consulting methodology. Subscribers to our distributor database may also obtain Word versions of key templates to easily adapt for your own company's use. "What's measured is treasured." Enjoy Export Solutions' Treasure Chest!

Greg's Favorite Templates & Charts

- ✔ How to Excite Buyers
- ✓ Country Segmentation Grid
- ✓ 10 Step Distributor Search Process
- ✓ Distributor Data Sheet
- ✓ Category Review Template
- ✓ Distributor Assessment Grid

Export Solutions' New Distributor Checklist

Contract/Agreement	
Price Calculation Model	
Business Plan: objectives, marketing, spending, key dates	
Category Review: Pricing, Shelf, Assortment, Merchandising	
Label Compliance	
Shelf Life	
Order Lead Time	Training Vay Assaust Managars
Minimum Order	Training: Key Account Managers, Retail, Administrative Staff, Warehouse
Pick up Point	In Store Standards: Pricing, Shelf
Payment Terms	Management, Merchandising
Payment Currency	FAQ's/Handling Common Objections
Damage Policy	Key Account Presentation
Product Registration	Customer Appointment Dates
Forecast: Year 1	Category/Business Review:
Pipeline Order & Inventory	Tailored to Each Key Account
Brand Facts	Retail Sales Contest
Product Samples	Checkpoint Calls
Appointment Letter	Market Audit Date
Brand Specifications in System: Distributor & Customers	Reporting: Track Distribution, Pricing,Shelf Positioning, Merchandising, etc.

5 Critical Questions to Thrive in 2025

- 1. Are we willing to pursue international acquisitions?
- 2. Would your company consider overseas contract packing (versus export)?
- 3. Can we test a high spend investment plan ("The Right Way") in a strategic country?
- 4. Would your company invest aggressively in offshore head count in advance of sales?
- 5. Europeans: can we develop the USA market implementing the USA playbook? USA factory, broker network, competitive pricing, USA team, channel strategy, 30-50% trade promotions?

"The Right Way" - New Country Launch

Retail buyers and distributors are receptive to brand launches from multinationals. Why? Multinationals succeed, as they introduce new products "The Right Way." Export Solutions recaps 30 components of launching "The Right Way." Exporters create magic with limited budgets! Winners check as many boxes as possible on "The Right Way" scorecard.

Product	Retailer	
☐ Meaningful innovation – not "me too" ☐ Boost category sales, margin, and profit		
☐ Consumer market research insights ☐ Syndicated data (Nielsen) – category facts		
☐ Technical confirmation of product differentiation	☐ Invest in retailer "push" programs	
☐ Reasonable retail price – premium (not sky high)	☐ 4-6 high value promotional events per year	
☐ Test market results – similar country or retailer	☐ Retailer VP, distributor CEO at intro call	
Marketing	Excitement	
☐ 360 marketing plan: TV, in-store, social, PR	☐ Launch party – memorable location	
☐ Sampling ☐ PR, social media, trade press		
□ Social media □ Celebrity endorsement		
☐ Displays: end of aisle and shelf blocks	☐ Distributor sales contest	
☐ Special offers – retailer fliers	☐ Donation to local charity	
Team	Scorecard	
☐ Distributor – best in class, category expert	☐ Year 1: invest; year 2: break even; year 3: profit	
☐ Local manager – launch oversight ☐ Sales volume (retail sell-out)		
☐ Marketing, social media, PR agencies ☐ Market share		
☐ Brand/technical resource from headquarters	☐ Retail availability (weighted distribution)	
☐ Total distributor engagement: reps. to CEO	☐ Year 2 commitment and enthusiasm	

How to be Distributor of the Year

Assessment Criteria	Considerations	Rating: (10 = Best)
Results vs Plan, Market, Category	• Reliable, 5 to 10% + growth	
Retail Store Conditions	Brand presence exceeds market share	
Brand Manager	• "A" player, dedicated resource	
Cost to Serve	• Fair margin, based upon size, complexity	
Omni Channel	Channel teams, e-commerce focus	
Fun	Do you enjoy the people, country?	
Financial	Prompt payments, accurate billbacks	
Problem Solving – Response Time	Same day service, sense of urgency	
CEO	• Loves your brand, engaged	
Pioneers New Business	• From concept to cases	
Supply Chain Management & Forecasting	Accurate, efficient	
Customer Relations	Senior access at top retailers	
Category Knowledge	Viewed as expert by buyers	
Profitable Partner	• Sells profitable cases	
Analytical Skills: Shipments, Nielsen	• Trends, opportunities, plan	
Team (Finance, IT, Logistics)	Cross functional expertise	
Digital Savvy	Social Media team, pioneers new tools	
Reporting	On time, complete, accurate	
Best Practices	Creative idea source for other markets	
Cultural Alignment	Perfect fit with brand owner's vision	

Export Manager Report Card

Assessment Criteria	Considerations	Rating: (10 = Best)
Annual Plan Development, Execution, Delivery	Aligned, reliable, committed	
Export Experience – Food/Consumer Products	• New to 20 years +	
Ability to Influence Distributors	Focus on your priorities	
Pioneers New Business	From concept to containers	
Work Ethic	Office time vs. overseas trips?	
International Citizenship	Language skills, cultural alignment	
Category Knowledge	Viewed as expert: buyers, distributors	
Business Leadership	Partners with internal functions	
Distributor Relationships	• From sales reps. to owner	
Thought Leadership	Creates and shares best practices	
Export Strategy	Logical vision and road map	
Profitable, Sustainable, Exports	Sells profitable cases	
Retail Store Conditions	Brand presence vs. market share?	
Brand Building – Promotions	Creativity, effectiveness, efficiency	
Problem Solving – Response Time	Same day to one week?	
Customer Relations	Senior access at top retailers	
Analytical Skills: Shipments, Nielsen	Trends, opportunities, plan	
Digital Savvy	• E-commerce, social media	
Supply Chain Management & Forecasting	Accuracy and efficiency	
Results vs Budget, Market, Category (CY, PY, 3 Years)	• Flat to 10% +	

Are Distributors Interested in Your Brand?

I have conducted hundreds of distributor interviews for multinational companies: P&G, Nestle, General Mills, Duracell, Lindt, Tabasco, Barilla, J&J, etc. Distributor candidates all claim enthusiasm and high interest in your brand. See Export Solutions' checklist of clues to measure true distributor interest level.

	High Interest	Low Interest
Email Response	Immediate reply	Delayed or no reply
CEO Engagement	Active participation	Delegated to middle management
Scheduling Meeting	Flexible and easy	Difficult. Conflicts.
Airport/Hotel Pick-Up	Offers to pick you up	Take a taxi!
Meeting Presentation	Tailored. Prepared for you.	Standard presentation
Category Research	Obtains data	None
Competitive Review	Shares photos: store sets	Informal comments
Store Visits	Organized/led by CEO Office meeting only	
Samples	Obtains and tries samples Waits for you	
Team Participation	3-6 people at meeting One person	
Cell Phone	Shares private number Email address only	
Questions	Addresses key issues	No questions
Timeline	Meets due dates	Delays
Post Meeting Follow-up	Immediate and frequent	None
Proposed Plan	Detailed and fact based	Brief topline
Results	Winner Second place?	

30 Ideas to Help your Distributors

1. Trade Promotion Share Best Practice Trade Promotion concepts	16. Innovation Launch new items with successful track record
2. Celebrate Success Distributor of the Year Awards	17. Sales Contest Fund contest to incent and motivate distributor team
3. Category Expert Provide fact based trend updates	18. Thank You Letter Letter of recognition for team to distributor CEO
4. Logistics Service Level Target 98% on time, complete orders	19. Event Sponsorship Support distributor events, especially retailers' charities
5. Store Check Periodic visits to understand "retail reality"	20. Distributor Workload Work proportional to distributor income
6. Billback Reimbursement Prompt (30 days?) payment of distributor invoices	21. Price Increase Provide fair lead time for price increases
7. Distributor CEO Regular (quarterly?) checkpoint web meetings	22. Reference Write testimonial or volunteer to serve as reference
8. Response Time Earn reputation as "quick responder"	23. Training Create Zoom training session for sales team
9. Marketing Support distributor's ideas. Invests in creative programs.	24. Portal Create Portal with presentations, brand facts, digital tools
10. Customers Do not deal directly with distributor's customers	25. Social Media Corporate experts available to help/share content
11. Reports Stick to basics: sales, forecast, inventory, listing maps	26. VIP Trip Your Headquarters Introduce distributor to your senior executives
12. Market Visits Visit, but not too often	27. Samples Support large sampling programs
13. Team Building Create team relationship: finance, logistics, administration	28. Corporate Functional Experts Provide distributor access to your corporate experts
14. Distributor Profit Respect that a profitable distributor is a healthy distributor	29. Consumer Research Conduct local research for consumer insights
15. Syndicated Data Invest in Nielsen data	30. Create Culture of Success Achieve joint business targets

Can We Help You?

Distributor Search Helper for:







Your Logo Here

















Recent Distributor Search Projects

Asia	Europe	Middle East	Latin America
Australia	Germany	Israel	Argentina
China	Ireland	Kuwait	Brazil
Indonesia	Netherlands	Qatar	Colombia
Japan	Nordics	Saudi Arabia	Costa Rica
Malaysia	Spain	UAE	Ecuador
Philippines	United Kingdom	North America	Mexico
Singapore	Africa	Canada	Panama
South Korea	South Africa	United States	Peru



Call the Export Accelerator!

Contact Greg Seminara at greg@exportsolutions.com to discuss your business development project.

www.exportsolutions.com

Distributor 2022: New Skills for New Times

Priority	Comments
E-Commerce	Treat as major channel, not niche.
Social Media	Hire digital marketing team, link with local influencers.
CEO Engagement	Regular Zoom calls with overseas brand owners.
Culture	Promote young, energetic spirit. Embrace change and new channels.
Category Specialization	Laser focus on core categories vs. products in every aisle of the store.
Training	Use Zoom tools for regular training events with brand owners.
Team	Hire under 30's for social media and e-commerce sales roles.
IT Investment	Upgrade platform: E-commerce, retail reporting, sell out data.
Cost to Serve	Measure profitability by brand and customer. Realign based upon 2022 reality.
Market Your Distributor Brand	Promote your distributor brand to leading companies in your core categories. Export Solutions can help!
Sampling	Aggressive investment in this A+ tool. Explore new sampling vehicles.
Brandscaping	Invest in a "Best in Class" web site. Create modern company profile.
Scorecard	Incorporate e-commerce metrics: Page 1 results, consumer feedback, etc.
Brand Managers	Reward creativity and marketing excellence, not paperwork completed.
Recipe	Promote meal solutions, not just brands.
Optimism	Be positive. Think, "why not?"
Results	Exceed expectations everyday.

Export Manager 2022: New Skills for New Times

Priority	Comments
E-Commerce	Treat as major channel, not niche.
Social Media	Create content library for distributors to "plug and play."
Management Engagement	Zoom with distributor leadership team: CEO, CFO, VP Sales, etc.
Culture	Promote young, energetic spirit. Embrace change and new channels.
Category Specialization	Share category trends. Deliver product innovation, not "me too."
Training	Use Zoom tools for regular distributor training events.
Team	Make your corporate functional experts available to your distributor team.
IT Investment	Upgrade platform: Brand portal, syndicated data, shipment status.
Cost to Serve	Measure contribution to distributor profit. Look at pricing and margin vs. agreement.
Marketing Your Brand	Invest to adapt your global marketing plan to local conditions.
Sampling	Aggressive investment in this A+ tool. Explore new sampling vehicles.
Brandscaping	Invest in a "Best in Class" web site. Robust export resource page.
Scorecard	Monitor pricing/assortment at retailer web shops. Incorporate e-commerce metrics in your distributor scorecard.
Brand Managers	Demand young digitally savvy brand managers.
Recipe	Promote meal solutions, not just brands. Look for co-promotion partners.
Optimism	Be positive. Think, "why not?"
Results	Exceed expectations everyday.

Distributor E-Commerce Scorecard

E-commerce development and digital marketing expertise is a top priority. International distributors must establish a plan and demonstrate patience. Are your distributors e-commerce leaders, performers, or laggards?

Assessment Criteria	Considerations	Rating: (10 = Best)
Distributor CEO Commitment	Investment, engagement, and patience	
E-Commerce as Percent Total Sales	How big is e-commerce for distributor?	
E-Commerce 2021 Growth Rate	• Results: 2021 trends? 3 year CAGR?	
2022 E-Commerce Growth Objective	Benchmark versus overall country growth	
E-Commerce Team	Dedicated? Experience? "A Players?"	
E-Commerce Analysts	• Dedicated or shared?	
Digital Marketing Manager	Experience? Budget? Examples?	
Logistics: Fulfillment Capability	Solution to deliver by unit?	
Top E-Commerce Customers	Coverage, penetration?	
Amazon: Treated as Key Account?	• 2021 sales, trends, items listed	
# Items Sold: Your Brand	Listed items at major retailer like Amazon	
# Items on Page 1 or 2: Your Brand	• Listed items on page 1 or page 2?	
Your Brand Share: Page 1 or 2	• Category share of items on page 1 or page 2?	
Category Sales Ranking: Your Brand	Sales rank for key items	
# Customer Reviews: Your Brand	Total number of reviews for your brand	
# Positive Reviews: Your Brand	Number/percent of 4 and 5 star reviews	
Reputation Management	Responsiveness to consumer feedback	
Percent Third Party Sales: Your Brand	Sales trends through 3rd party merchants	
Special Packs	Capability to create e-commerce packs	
Pricing: E-Commerce vs. Retail	Pricing equilibrium: retail and e-commerce	

Export Journey: SMCG to FMCG

A big difference exists in export strategy for SMCG (Slow Moving Consumer Goods) and companies committed to FMCG Brand Building (Fast Moving Consumer Goods). Either model is okay. Many companies are en route between SMCG and FMCG. Alignment between aspiration, investment, and perspiration drives realistic outcomes.

	SMCG		FMCG
Aspirations	Niche	Participant	Mass/Leader
Consumer	Homesick	Upscale	Local
Research	None	Nielsen	Consumer
Portfolio	Best sellers from home market	Best sellers from home market	Tailored to region or country
Packaging	Standard packs stickered	Multilingual	Local language label and pack size
Factory	Corporate HQ	Corporate HQ	Offshore
Pricing	Super Premium	Premium	Competitive
Marketing	None	Sampling, Digital	360 Plans TV, Digital
Trade Spend	None	10-20% Discount	Ad, Display 20-30% Discount
Route to Market	Niche distributor	Mid -size distributor	Mass distributor or subsidiary
Country Focus	Adjacent Homesick Expats	Mid-size countries plus USA	All countries USA, China, Brasil
Channels	E-Commerce Homesick Expats	Supermarket E-Commerce	All channels
Oversight	1 visit/year from HQ	Regional manager	Dedicated country manager
Complexity	Low	Moderate	High

20 Tips to Accelerate a Mature Business

Activity	Strategy
Creative Promotions	Retailer specific events. Offer fresh ideas.
Distributor Brand Manager	Upgrade talent. Secure "A" players on your business.
Pricing	More profit through higher volume at lower price?
Country Manager	Hire local manager or assign HQ person for 3-6 months.
Local Production or Copacker	Lower cost structure with added complexity.
Brand Ambassadors	Hire team with "brand uniform" to sample at local events.
White Space – Distribution	Fill voids on retailer listing map: Top 10 customers.
Social Media	Partner with influencers. Targeted local investments.
New KPIs	New measures: Listing maps, shelf placement, etc.
E-commerce Development	Invest to lead in this emerging channel.
In-Store Visibility	Educate and measure team on in-store presence goals.
Sampling, Sampling	Aggressive distribution of free sample size.
Distributor Team Linkage	Zoom/Teams contact with Key Account Managers, etc.
Launch NPD Innovation	Excite team to launch innovation "The Right Way."
Distributor CEO	Treat CEO as VIP. Create special relationship.
Sponsorship	Support local events and retailer charities.
Sales Contest	Excite and motivate retail sales team.
Alternate Channel Focus	Small shops, foodservice, duty free, drug stores.
High Spend Test	Will heavy up marketing or trade discounts drive sales?
Distributor Change	Motivated new team, high energy to solve old problems.



America's Favorite Brands

19 Companies | 200+ Top Brands | \$80 Billion Combined

Executive Board

Export Solutions

Greg Seminara, CEO

General Mills

Eric Saint-Marc

Smucker's

Danny Berrios, President

Tabasco

Megan Lopez, Vice-President

Sun-Maid

Carsten Tietjen

Advisory Board

Bazooka Candy

Santiago Ricaurte

Bush Beans

Dave Bauman

Ferarra Candy

Daniel Michelena

Johnsonville Sausage

Cory Bouck

Mizkan

Noel David

Blue Diamond

Dale Tipple

Campbells

Julio Gomez

Heartland

Tom Theobald

Kao USA

Julie Toole

Reynolds

Chris Corey

Bob's Red Mill

Jan Chernus

Church & Dwight

Arun Hiranandani

Idahoan

Ryan Ellis

Keurig Dr. Pepper

Billy Menendez

Welch's

Marc Rosen

View our activities for export managers — www.usafoodexport.com

Customer Relationship Assessment

All distributors claim strong relationships with their biggest customers. Below is Export Solutions' template for evaluating distributor key account relationships. Best way to evaluate distributor relationships? Your company's market share and volume growth at the customer versus the balance of the market!

Assessment Criteria	Rating: (10 = Best)
Distributor viewed as an important supplier to the retailer/buyer	
Open to bringing brand owner to customer meetings.	
Ability to schedule buyer/CEO meetings outside the office.	
Can negotiate standard listing fees and other program costs.	
Pricing: access to price coordinator. Ability to make changes.	
Shelf: access to decision maker. Space in excess of market share.	
Merchandising Flier/Catalog: Ability to get prime feature space.	
Relationship/access to retailer owners, senior executives.	
Problem solving: rapid response? Emergency orders etc.	
Payment terms.	
Access to retailer movement data.	
Category captain or "advisor" for my category.	
Vendor awards?	
Knowledge of retailers systems. "How to get things done."	
Sales results versus overall market and retailers internal growth.	

Preferred Supplier Scorecard

Distributors deliver their best results for their favorite principals. How do you rank?

Supplier Assessment	Considerations	Rating: (10 = Best)
Annual Sales Revenue	Percent of total distributor sales	
Annual Profit Generated (\$)	Net sales times gross margin	
Years of Service	New to 20 years or more	
Compound Annual Growth Rate	• Flat to 10% or more	
Supplier Investment Level	• Zero to 25% of sales	
Celebrates Success	Awards, dinner, thank you notes	
Shares Best Practices	Serves as category expert	
Logistics Service Level	• Target 98% on time, complete orders	
Visits Retail Stores	Never to full day every visit	
Reimbursement of Billbacks	• 2 weeks to 3 months	
Senior Management Relationship	None to long term partners	
Export Manager Experience	New hire to 10 years or more	
Response Time	Same day to one month	
Supports Distributor's Ideas	Invests in local ideas	
Good on Customer Calls	Avoids calls to customer favorite	
Admin Requirements	Orders only to multiple reports	
Supplier Visit Frequency	Never to weekly	
Relationship: Entire Team	Finance, logistics, administration	
Respects Fair Profit for Distributor	Healthy distributor is profitable	
Achieves Joint Business Targets	Creates culture of success	

Distributor Search Best Practices

Activity	Bad Practice	Best Practice
Distributor Profile	No portfolio synergies.	Representing similar size, premium brands from your aisle/country.
Candidate Model	Agent or third party not based in destination country.	Distributor of international, third party brands.
Web Site	None! Watch out.	Modern/informative site. Lists current companies handled.
Candidate Selection	Evaluate one candidate only.	Consider 3-5 candidates, depending on complexity.
First Contact	Random solicitation by unknown company.	Trade show or formal phone meeting with respected distributor.
Market Visit	Start partnership without market visit.	Local assessment: office meeting, warehouse inspection.
Store Check	No store check to validate distributor capabilities.	Full day store check to measure results for existing brands.
Reference Check	No financial or commercial checks.	Check current principals plus financial institutions (D & B).
Year I Plan	No plan. "Buy and ReSell."	Logical plan with targets, activities, timelines, costs.
Price Calculation	Sell at dead net price. Arbitrary mark-up.	Transparent price calculation from factory to store shelf.

How to Excite Buyers – New Product Checklist

Retail buyers are challenged to maximize profits and sales from every available inch of shelf space. Every new item accepted must improve on the performance of the brand currently occupying that space. Buyers are overwhelmed by new product offerings, all with ambitious promises. Improve your chances of success by incorporating Export Solutions' 10 point check list on how to excite your category buyer about your new product.

Buyers: New Product Assessment			
High Interest		Low Interest	
Category Opportunity	Large or high growth	Declining or niche	
Brand Owner	Multinational or proven local. Category expert	New foreign supplier or start-up	
Innovation	Something new, supported by consumer research	"Me too" product	
Profit Margin	Enhance current category margin	Equal to or less than current category margin	
Sales	Generates incremental sales	Cannibalizes existing sales	
Marketing Investment	Sampling, social media, PR	None	
Trade Programs	Invests in retailer "push" programs	Periodic discounts/rebates	
Brand Track Record	Successful at other local retailers	Unproven in the country	
Terms/Conditions	Attractive deal structure	Typical terms/conditions	
Representation	Dependable local distributor	Small, niche entrepreneur	

Recipe: Best in Class Partnerships*

Ingredient	Brand Owner	Distributor
Results	Realistic expectations based upon investment/market conditions.	Achieve sales increase in excess of overall market growth.
Category Expertise	Share knowledge, trends, and category analysis.	Serve as local category expert. Educate the buyer.
Innovation	Constantly deliver important new product ideas to market.	Successfully launch new products into the market.
Investment	Appropriate Investment levels: marketing/trade promotion.	Optimize return on investment.
Store Presence	Create clear, realistic guidelines for in-store presence.	Share of shelf exceeds market share. Maximize visibility.
Ideas	Support market driven ideas to build the business.	Relentless pursuit of new and better ways to grow sales.
Reporting	Concentrate on Basics: Listing Map, Pricing, Merchandising Plan.	Complete reports accurately and on time.
Focus	Periodic market visits and "rapid response" to issues.	Appropriate level based upon brand size and opportunity.
Cost to Serve	Remember that distributors need to make money too!	Fair margin based upon brand size and complexity.
Recognition	#1 Fan. Frequent recognition of good results by all team members.	Strong commitment to exceed expectations everyday.

^{*}Mix Well for Best Results

Buyer Performance Appraisal

When is the last time you considered how your category buyer was evaluated? Buyers defintely maintain a strict set of KPIs from their bosses. How is your new product pitch "Good for the Buyer?"

Buyer Assessment Criteria	Objective
Category Sales	Increase category sales at higher rate than retailer growth: 3-5%?
Category Sales per Square Foot	Increase category sales per square foot to higher level than store average.
Category Profit	Increase category profits at higher rate than overall retailer profit growth: 5-10%?
Category Profit Margin	Increase category margin to a level higher than total department profit margin.
Category Share vs. Competitors	Higher share of total market category sales than retailer's share of overall market.
Service Level to Stores	98% minimum service level. Out of stock level: 1% or less.
Inventory Turns	Exceed industry average of 18.5 turns per year.
Retail Prices	Maintain competitive retail prices, in line with chain's overall pricing position.
Private Label Sales	Increase private label percentage of category sales. Increase private label sales at a higher level than overall category sales.
Listing Fee Funding	Achieve assigned budget for incremental supplier payments including listing fees or equivalent.
Trade Promotion Funding	Increase total category margin dollars through back margin, rebates etc.
Retailer Marketing Programs	Supplier support behind retailer sponsored marketing programs.
Performance of Ad/Display Features	Sales results of buyer allocated ad flier and display space.
Assortment and Innovation	Offer variety versus duplication, while optimizing category sales.
Terms Improvement	Improve terms and conditions: annual negotiations.
Cost of Goods: Price Increases	Obtain best cost of goods. Fight price increases.
Industry Leadership	Participate (or lead) external committees on industry development.
Supplier Relations	Maintain positive relations with suppliers, particularly top 10.
Community Relations	Build positive impressions for retailer through community support.
Category Expert	Understand trends, product attributes, performance, and innovation for the category

Export Reports: Format and Frequency

Every exporter requires certain reports to manage the business.

Productivity is enhanced when distributor focuses on selling activities versus compiling a stack of reports.

Everything functions better when reports are filed on a regular schedule.

Report	Description	Monthly	Quarterly	Annually
Distributor "Sell Out"	Distributor sales to customers	Х		
Sales Forecast	Rolling 90-180 days	Х		
Distributor Inventory	Weeks supply on hand, by sku	х		
Sales Versus Budget	Progress vs. annual objective	х		
KPI Dashboard	Coverage, Displays, Distribution, etc.	х		
Listing Map/Plans	Brand/sku authorization,by customer	х		
Sales Promotion Calendar	Capture adjustments, and payout	Х		
New Product Launch Status	Acceptance by key customer	х		
Category Review (Nielsen?)	Category trends		х	
Retail Price Survey	Top 10 customers		х	
Competitive Activty	New launches, innovation		х	
Distributor Credentials	Distributor "standard" presentation			Х
Credit Report	Financial update			Х
Distributor Value Chain	Factory gate to store shelf			Х
Annual Business Plan	Agreed road map to achieve objectives			х
Retailer Business Review	Top 5 retailers			Х
List of Top 10 Customers	Plus your buyers name			Х

Export Accelerator



Why have Barilla, Pringles, Nature Valley, Starbucks, Duracell, Nestlé, Tabasco, Pepperidge Farm, and other leaders used Export Solutions as a distributor search consultant?

- Powerful distributor network: owner of industry database 9,200 distributors 96 countries
- Professional 10 step due diligence process
- Results! We make Export Managers' lives easier!

Contact Us for Distributor Search Help in 96 Countries



Greg Seminara • greg@exportsolutions.com
"Spend time Selling to Distributors versus

Searching for Distributors"

Beyond Shipment Results - Measuring Export Success



Every job performance review measures results versus shipment objectives. In the export world, shipments are the key indicator of success, but can be manipulated by inventory sitting idly in a distributors or customers warehouse. In reality, the way to improve shipment results is to attack and focus on causal factors that drive the business as well as other metrics of success. Export Solutions has worked with several of our consulting clients on developing scorecard metrics to calibrate progress in the marketplace. Listed to the right are metrics for measuring Export Success.

- 1. Market Share and Market Share growth
- 2. Per Capita Consumption of your product
- Value/Volume Sales Trends (dollar/euro sales, units sold/kilos sold, etc.)
- 4. Product Availability Grid Score This measures authorized items listed versus potential listings at most important retailers in a market or territory. This score should be weighted based upon a retailers share of market.
- 5. Promotional/Marketing Spending as a percent of Sales Volume. Case rate spending levels
- 6. In Store Presence Grade/Trends This is for brand owners that employ a system of grading each individual store
- 7. Sales growth in excess of overall market growth. i.e. Market is growing 5% and your brand grows 10%, so your brand is growing at +5 points versus overall market growth
- 8. Share of Category assortment versus market share Share of Category shelf space versus market share Share of Category Displays versus market share Share of Category Promotion Activity versus market share
- 9. Weighted Distribution, Trends "# doors of availability, by item"
- 10. Out of Stock levels and trends
- 11. Market Profitability Margin, Total Value, Trends
- 12. New Product Launch Results– sales, weighted distribution, market share
- 13. Days Outstanding/Trends, Bad Debt as a percent of sales.

Greg's Guidance: Export Strategy 2025

- ✓ What are your Lessons Learned?
- ✓ What are your Core Competencies?
- ✓ Which countries offer exceptional growth for your category?
- ✓ How much is your company willing to invest? Marketing, People, Promotion
- ✓ What will our organization need to do differently?
- ✓ What are realistic measures and benchmarks?

Country Segmentation - One Size Does Not Fit All

Strategic segmentation of export opportunities is "Job One" for export managers. Export Solutions divides countries into three groups: Strategic, Priority, and Opportunistic. This approach filters countries by "size of the prize" and investments required to win. The basic rationale is that a company should allocate different resources to develop a large country like Brasil, compared to a medium size country like Belgium versus the Bahamas or Bermuda. Too frequently, we see companies handcuff all markets to one export program, with common strategy, pricing, and investment models for all countries.

Country Segmentation				
	Country Profile	Investment Required	Business Model	Examples
Strategic (Focus)	Large Country (pop. 50mm +) High GDP High Category BDI Global Retailers High Complexity	Significant Investment in Brand support. Market Research Management Visibility	Local Office or Distributor or Joint Venture	Mexico China Brasil United Kingdom USA Turkey
Priority (Manage)	Mid size Country (pop. 10 mm+) High GDP High Category BDI Mid Complexity	Moderate investment in brand support. Managed by Export Manager	Distributor	Chile Australia Canada S. Korea/Thailand South Africa Spain Saudi Arabia
Opportunistic (Profit)	Profitable Opportunities. Low GDP Countries Low Complexity	Minimal/no investment in brand support	Distributor or Direct to Retailer	Caribbean Central America Middle East Africa

Segmentation Factors

Segmentation analytics will vary by company. Absolute population is just one factor warranting consideration. Other criteria include size of the category, proximity to your producing plant, as well as per capita spending power. For example, most USA based exporters sell far more to Puerto Rico, an island with 3.1 million people, than they do to China or Brasil. As a result, some USA brand owners place a strategic focus on the Caribbean Basin countries adjacent to the USA and process only occasional opportunistic shipments to complex countries such as China.

Mix of Countries

Most companies can dedicate focus on a strategic launch into only one or two "strategic" countries at a time. It's appropriate to create a growth plan aimed at a mix of Strategic, Priority, and Opportunistic countries.

Market Share Expectations

Your export road map should also be adjusted based upon your market share expectations for a select market. Generally, there are three scenarios for a brand to pursue.

Leader: Brand investment and innovation to become #1 in the category.

Player: Brand plans to compete effectively, obtaining a market share of 5% -20%.

Participant: Niche. Brand objective is incremental shipments with little/no investment.

Lessons Learned

Calibrate expectations to investments in brand support and management oversight. Everyone wants to be a category leader or player. To achieve this lofty status, you need to conduct local market research, innovate, maintain competitive pricing, invest in marketing, and align with a strong sales team just as you do in your home market. Projects fail as certain brands want category leadership but invest only to "niche" levels.

Crawl, Walk, Run, Wait, Halt!

Successful export managers can be compared to roulette experts. You need to spread your bets around many countries in order to achieve your sales budget. Winning reflects luck in the countries where you place big investments and avoiding high risk regions. Export Solutions has recently completed projects in 31 countries across 5 continents: China, Philippines, Brasil, Mexico, UK, Myanmar, and of course, the USA. There's lots of potential new business if you know where to look.

The "loud" conclusion is that most brands should consider an Asian pivot focusing on high growth countries with large populations and expanding middle class. This includes priority countries like China and southeast Asian Tigers like Indonesia, but also Saudi Arabia and Gulf countries. The USA opportunity is "Bigger than BRIC" for international brands. Favorable exchange rates make this an excellent time for international brands to invest in taking their USA business to the next level.

Country Segmentation Definitions

All countries are not created equal, with population and GDP representing just starting points. Category development, retail fragmentation, and cost of entry also signify key filters. Historically, Export Solutions' one page strategy grids have segmented countries into three groups. First, Strategic countries such as China, India, and Mexico that boast large populations and require focused investments in marketing and human resources. A second group of countries is identified as Priority countries. Priority countries are mid-size, with populations between 10-50 million and require more modest levels of investment and management oversight. Our third group can be considered Opportunistic countries. These are small countries which can be important profit generators with minimum resources deployed.

Crawl, Walk, Run, Wait, Halt

Export Solutions is adding five incremental segments to assess market potential. Crawl, Walk, Run, Wait, and Halt refine our market development recommendations based upon commercial realities of the countries today. These comments reflect the position the countries may be in the development curve combined with current economic and retail dynamics.

Crawl

Crawl countries are markets where it's time to get started! This may include an initial market assessment and a small first order. Crawl countries have an emerging retail structure supported by a network of professional distributors. The objective in crawl countries is to establish a brand presence, gain learning, and secure some first mover advantage benefits before the "rest of the crowd" arrives and listing fees escalate. Maintain modest expectations, even in giant countries like India.

Walk

This signals a second phase in country development. It is likely that your brand has already established a beach head and may be experiencing impressive year on year results from a small base. These countries warrant more attention and investment. In the walk phase, you may change your partner from a small distributor who is really a "buyer" to a more powerful partner capable of building your brand at another level. Philippines, Indonesia, Colombia, and Saudi Arabia are all excellent examples of "Walk" countries.



Run

Now is the time for brands to invest in these high potential countries. China and the USA (foreign brands) top the list of strategic countries where your senior management must commit to incremental resources. This includes local teams, small factory (or copacker/jv), research, and marketing investments. Evaluate your China and USA shipments and validate that you are content with your current shipment trajectory. More than likely, you will need to revise your strategic plan to better access these benchmark countries. The Gulf, Korea, and Panama are smaller countries that offer exceptional growth opportunities.

Wait

I am a big believer in Brasil. However, the current recession coupled with existing market complexities make Brasil a country for only the most seasoned multinationals to compete. Africa's one billion citizens represent the last, great untapped consumer market for most consumer brands. Each month, I receive two types of calls on Africa. The first requests help, as no one seems to have cracked the code. The second type of call relates to another diversion problem from Nigeria, Kenya, or Ghana. I never receive calls on any success stories. South Africa is the exception, a "Crawl" or "Walk" country for most.

Halt

Newspapers and financial indicators accurately identify these countries. Some exporters with "poor eyesight" continue to pursue these countries despite the obvious risks. This month, I took a call from a mid-size Italian company, where the export manager had lost his job over a \$400,000 default from a well known Russian distributor. I recently completed a \$20 million project for Argentina where the big issue was not brand building capabilities but access to capital and ability to clear foreign goods through customs. Most hope that the fourth quarter election results in Argentina will break down protectionist import barriers and resume normal trade with one of my favorite countries.

continued on next page

Crawl, Walk, Run, Wait, Halt!

Country Segmentation (*actual country input will vary by brand) Strategic **Priority Opportunistic** (Focus) (Profit) (Manage) Ukraine, Vietnam, Crawl Myanmar, Cuba, Sri Lanka, Mongolia Brasil, India, Russia South Africa, Thailand Philippines, Malaysia, Walk Indonesia, Mexico Guatemala, Bolivia, Ecuador Saudi Arabia, Colombia Run USA, China South Korea, Taiwan, Peru Gulf, Israel, Panama, Costa Rica Wait Africa Argentina, Turkey, Iran Libya

Ukraine, Venezuela

continued from previous page

What About Europe?

Halt

Most European producers find Europe excruciatingly difficult, let alone the possibility for premium foreign brands to enter. Opportunities always exist in Europe, particularly for innovative brands or pursuing ethnic channels like the market for "Made in the USA" or Asian products. However the high cost of entry in Europe coupled with declining populations signals that you will likely enjoy a higher ROI elsewhere. Proceed cautiously and profitably!

Next Steps

The Crawl, Walk, Run, Wait, Halt assessment model provides a framework for all exporters. However, actual grid output may will vary for each company based on brand dynamics and existing export footprint. For example, Mexico or Philippines may be "Run" countries for certain USA brands, but less important for European companies. I would argue that China and USA development focus would be a long term "Gamechanger" for most companies. Please excuse our pessimism on "Wait" and "Halt"

countries, as it is our hope that these important countries recover to create new business in the future. Export Solutions works in 96 countries, with relevant field based, insights based upon projects for many mid-large size USA and European brands. Contact Greg Seminara at gseminara@exportsolutions.com to help you define your Export Strategy Road Map.

Yemen

300 Free Articles
Export Strategy
Distributor Management



Finding Our Next Billion Consumers

One Billion consumers reside in stable markets of Europe and North America. These established countries represent 14% of the world's population, but account for 70% of all retail sales and 90% of the volume for most supermarket brand producers. Growing sales in our current selling universe of one billion people is exceedingly difficult. It requires true innovation (which may be quickly copied) or costly investments in marketing and trade spending to steal share from your competition. Most established markets achieved 2021 GDP growth rates of 0-2%. Forward thinking brand owners search for new growth regions to offset mature categories in current markets.

Size of the Prize

Our industry is fortunate that all 7.9 billion of the worlds citizens require food products. Current reach extends to one billion consumers for most companies. Two billion people live on less than \$2 per day, surviving on the basics. This leaves manufacturers with a potential untapped market of 4.2 billion people that will eat more and better in the future. This will create new demand for our food, confectionery, household, and personal care products. Emerging Middle Class populations are blossoming everywhere from the legendary BRICS to previously forgotten Sub-Saharan Africa countries.



New Holy Grail

A new Holy Grail of "selling to the next one billion consumers" has been adopted by industry leaders. The next billion effectively doubles the size of the prize for brands. Success with this lofty goal requires marketers to teach consumers new habits and practices or convert consumers from local brands. This represents a case of "Back to the Future" for global brands. We must adjust our sophisticated category management approaches tailored for global retailers to

shift to the fundamentals of penetrating fragmented markets. Plant managers will wince at the request to shift production from Costco sized packages to "pouches, packets, and other pint sized portions" required to gain trial and attractive opening price points.

Rethinking Market Segmentation

Export Solutions segments markets into three groups. "Established" markets represent evolved markets such as the

continued on next page

	Total Population	Potential Next Billion
China	1.45 billion	225 million
India	1.41 billion	200 million
Africa	1 billion	100 million
Latin America	600 million	150 million
South East Asia	600 million	100 million
Russia/East Europe	300 million	115 million
Middle East	300 million	75 million
Turkey/Central Asia	160 million	35 million
Total Population	5.71 billion	1 billion people

Finding Our Next Billion Consumers

Country Segmentation 2022				
	Established Developing New Frontic			
Markets	Western Europe USA/Canada Japan/Australia	Central/East Europe Latin America (ex Brazil) Saudi Arabia/Gulf China/Korea/Taiwan	Africa Brazil India/Turkey Balance Middle East Balance Asia	
Population	1 billion	2.2 billion	4.7 billion	
Share Global Population	13%	28%	59%	
Share Global Retail Sales	obal Retail Sales 70%		10%	
2022 GDP Growth	0-3%	3-7%	3-7%	

continued from previous page

USA, Western Europe, Canada, and Australia. "Developing" markets indicate markets such as China, Russia and Mexico where many companies do business, but per capita consumption levels are low. "New Frontiers" reflect countries (Africa) with no existing sales for a brand, or tiny businesses relative to the size of the population. (India/Brazil).

High Potential Regions

China leads the list due to a reported middle class of 175 million people. India's middle class of 150 million is expected to double in the next five years. Latin America also looks promising due to strengthening economies in Brazil & Mexico plus proximity to the USA. Population explosion in Southeast Asia could allow Indonesia to reach 300 million people and the Philippines and Vietnam to each surpass the 100 million population threshold. Middle East and Russia will remain attractive, as long as the price of oil is \$80 per barrel or higher.

Follow the Global Retailers

Brand owners can quickly identify priority countries by following the lead of global retailers. Leaders such as Walmart, Carrefour, Metro, and Tesco spend millions analyzing market potential. Look at China, where every global retailer has battled for the last 10 years. Retailers are all planting small flags in India, quietly creating infrastructure and "wholesale based" presence in advance of the eventual opening to foreign supermarket operators. Walmart's blockbuster purchase of Massmart in South Africa represents a transformational event in the history of our industry in Africa. Walmart's exceptional results in Mexico and Brazil offset stagnant performance from their USA business. Global retailer presence is smaller in Southeast Asia, the Middle East, and Russia. However, my bet is that the giants are watching local supermarket chains sweat to build critical mass before sweeping in to acquire once the initial footprint has been created.

Distributors – Local Experts

Most manufacturers prefer to partner with a distributor versus creating a local subsidiary in "New Frontier" markets.

This allows brands to test their way into a market and focus investments on brand building versus infrastructure. Companies instantly benefit from the distributors long standing relationships with local supermarket buyers and can gain valuable "lessons learned" from the distributor's other brands. Seek distributors with experience pioneering other premium, international brands. Export Solutions' distributor database covers 96 countries, tracking more than 100 distributors each in China, Brazil, Russia, Mexico and 90 in India.

Next Steps: Management Commitment

Selling to the next billion consumers requires familiar strategies and tactics. Brands tap into their learning base of best practices across the globe. Most companies know how to gain product trial in emerging markets and how to penetrate countries dominated by small shops. The key is to secure senior management commitment to the vision of selling to one billion new consumers. The real investment is in people required to execute the plan. Export Solutions can help!

10 Tips: Distributor Contracts 2022

When was the last time you reviewed your distributor contracts? Fortunately, both brand owners and distributors only dedicate time to these documents at the start of a relationship or when the end is near. View our ten tips on handling distributor contracts.

1. Contract, Letter, or Handshake deal?

Most companies maintain a mix of these type of relationships. This is normal, although most wish to standardize the model. The rule of thumb is that the "more money you spend, the more detailed the contract you need." A simple two page letter of understanding may be appropriate for a small business or a handshake commitment in situations where the distributor "buys and resells." However, fully supported brand launches and business management of a global brand usually requires a detailed contract to protect both parties.

2. Sole Versus Exclusive Distributor

Most distributors demand country exclusivity. This is standard, but may cause problems if the region is subject to inbound shipments from global customers, e-commerce, or grey market traders. A compromise is to offer a contract as the "sole" distributor, providing protection from the manufacturer appointing multiple partners in a country.

3. Distributors are Customers

At contract time, some manufacturers fail to remember that distributors are customers, buying your product and reselling to all local retailers. Suppliers may forward "one way" contracts that are biased to terms favoring the manufacturer. Would you send a contract like that to Kroger, Carrefour, or Tesco? Key is to strike a reasonable balance favoring commercial sensibilities.

4. E-Commerce Implications

Many distributor contracts were executed before the advent of e-commerce. Revised agreements may be necessary incorporating e-commerce service requirements: items, pricing, inventory, metrics, channel exclusivity.

5. Local Law Dominates

Overseas companies should have their contract reviewed by a local law firm to guarantee compliance with local regulations. For example, in Puerto Rico and Belgium, distributor (agent) protection laws supercede any contract language.

6. Point of Arbitration

Normally, the brand owner automatically assigns his home country as a point of arbitration for any disputes. In some cases, both parties select a neutral country like Switzerland. A global corporate counsel once taught me that ultimately any dispute will need to be resolved in the distributor's home country. For example, a USA company can sue a distributor in a USA court. It is unlikely that the distributor will hire a USA lawyer or even show up. The USA court may enter a judgement, but the brand owner still needs to go to the distributor's country for enforcement.



7. Notification of Contract Termination

Standard contracts appear for two or three years with provisions for automatic renewal. Distributors fight for long lead times; a loss of brand can represent a major disruption. From a brand owner's side, would you want a terminated employee working for you for six months or one year? I prefer three months notification, but that can also backfire if the distributor resigns your business.

8. Loss of Major Principal

Sadly, I have witnessed distributor bankruptcies because they were doing "too well." A distributor grows the brand to a size where the manufacturer decides to take the brand back and form a subsidiary. The distributor scrambles, but sometimes they need to lay off more people and causes a rapid exit of other brands. 2022 contracts should require distributors to inform you within 10 days of notification (not effective date) of any loss of principal representing ten percent or more of their business.

9. Global/Regional Customers

Large players like Walmart, Costco, Amazon, and Carrefour can be difficult to manage. They demand best pricing system wide or threaten to trans ship from other locations. In some cases, these retailers may demand to "buy direct." In this case, you can add an "indent" clause permitting this practice while compensating the distributor for local services such as merchandising.

10. Late Payments & Currency Exchange Rate

A distributor that pays late signals financial difficulties. Include a clause that allows you the option to consider the contract in default with payment delays beyond 45 days or with frequent problem payers. The benchmark for calculating currency exchange rates should be specified in the contract. I have seen cases where a distributor assigns a five to ten percent benefit in his favor to protect against the possibility of currency swings.

Need more information? Visit www.exportsolutions.com.

Don't Tell Your Boss!



Finding qualified new distributors is tough! Export Solutions makes life a little easier with our time saving distributor database.

- Coverage: 96 Countries. 9,200+ distributors of food, beverage, and snack products. Includes 2,713 snack and 3,276 international food distributors.
- New: 1,397 worldwide distributors specializing in Italian Food products.
- Annual subscription to the database costs less than the price of one business trip.
- 3,000 brand owners and government trade organizations use Export Solutions' database to "fill in the gaps" in their export coverage map.

"Spend time *Selling* to Distributors versus *Searching* for Distributors" www.exportsolutions.com



Distributor Market Review

Criteria	Rating	Evaluation Factors
Shipment Results		Overall growth for our industry in your market? Distributor company wide sales performance (all brands)? Distributor sales results for my brand? Change vs. benchmarks?
Brand Performance		Key brand performance versus overall category. Shipment growth, market share, weighted distribution. New item success.
Key Account Results		Results at top 3-5 accounts (or channels). Improvements: new items, shelf presence, merchandising. Are we getting "fair share" of retailers growth?
What Worked?		Strategies or performance that achieved results. Ideas that delivered incremental sales.
Key Issues?		Problems or barriers to achieving results. Pricing, investment, competition.
People		Performance by key people touching our business. Organizational changes? Who made a difference?
Financial		Distributor's financial health. Planned investments. Efficiency opportunities in Partnership.
2022 Requirements		Resources required to achieve 2022 shipment expectations. Critical activities, timelines, changes to structure/plan.

Greg's Ten Tips

- 1. Good news travels fast and bad news travels slowly
- 2. If you want to know what's really going on, spend a day visiting stores
- 3. Pick up the phone and call a friend or business partner versus email
- 4. Be positive. Think, "why not?"
- 5. Results are directly proportionate to your investment: Marketing, People, Focus, Time
- 6. A distributor (or Broker) "respects" what the Brand owner "inspects"

- 7. Shipment numbers rarely lie
- 8. Put it in writing
- 9. If two people agree on the principle of a deal, you can usually work out the financial terms
- 10. There is more in common with industry practices across the globe than differences. Brand owners everywhere desire more shelf presence and retailers demand more discounts. Recognize the differences, but focus on the universal requirement for superior products, marketed at a fair price.

Distributor Performance: 20/20 Business Analysis

The start of a new year is an appropriate time to review distributor performance. This process starts with the evaluation of the usual metrics such as shipment results, market share, and success delivering new item placement. Normally, distributor performance ranges across the spectrum from outstanding results delivered by top distributors to under-achievers who fail to meet their shipment budget. Each scenario warrants a different approach in terms of managing for the future.

Distributor Segmentation			
	Results	Next Steps	
Leaders 20% of total	Shipment increase of 10% or more. Growing Market Share. Innovative Strategies.	Recognition: Public & Financial. Invest in team generated ideas. Share learning with other markets.	
Performers 60% of total	Shipments + 5% and in-line with overall market growth. Consistent results over many years.	Support current growth trajectory. Challenge to reach "Leader" status.	
Laggards 20% of total	Flat/declining shipments. Poor results for 2+ years. Low energy/innovation.	Probation status for existing partner. Evaluate different representation options. All markets have alternatives!	

Distributor Segmentation Analysis

A valuable exercise is to segment your existing distributors into the three groups: Leaders, Performers, and Laggards. Look at the organizational models of your "Leaders" and Laggards". Are there consistent threads between the business specialization of your distributor network? For example, do you find that your "Leaders" are all Large Distributors (versus small), Big Brand Distributors (vs. niche), Category/Ethnic specialists (vs. all types of Food), technologically savvy versus "old school"? A similar analysis should cover your "Laggard" distributors. Are under performers small organizations that fail to meet your requirements? Or alternatively, large distributors where your brand is too small to gain sufficient attention? Your analysis may reveal that one type of model works well for large or adjacent countries while another approach works best for smaller or remote countries. Look for the trends!

Lessons Learned

Completing the distributor segmentation exercise described above should yield some important conclusions on the best partner models to pursue for your brand. For example, an Italian manufacturer of candy may confirm that his best performing distributors are international confectionery experts, versus distributors specializing only in Italian products. On the other hand, an ethnic Asian food producer may find that the best candidates to represent his brand are Asian channel specialists versus distributors that represent all types of fine food categories such as Tea & Olive Oil.

Next Steps

Honor your leaders and drive them to higher levels. Recognition such as Distributor of the Year, visits with your company CEO, or requests to deliver a presentation on their "success story" are inexpensive motivators. "Laggards" impact our own ability to achieve our personal objectives. We often like the people who work at "Laggards", but at times, you must act to protect the long term interests of your company and pursue a change in distributors. It is important to recognize that all companies have distributors that are "Leaders" and "Laggards". Proactive attention to fix the "Laggards" will only improve your results versus suffering through another year with a poor performing partner.

Export Solutions Can Help

Our industry leading database has been used by more than 3,000 brands to locate partners in 96 countries. This includes an average of 85 unique distributors per country. There are always many alternatives to consider in every country when you have access to the Export Solutions database.

Export Solutions serves as a consultant to European and American brands of all sizes. Our work includes analysis of distributor networks and development of strategies for motivating, measuring, and rewarding distributors. Export Solutions has helped companies identify, interview, and sign distributors on every continent. Contact Greg Seminara at gseminara@exportsolutions.com to discuss your project. Our motto is "Spend time Selling to Distributors vs. Searching for Distributors".

New Year's Resolution —
Preparing for a Distributor Change

Every company includes distributors that appear as chronic under-performers. Year after year, management listens to excuses and we patiently "give them a little bit more time." 2021 results are in and it's easy to spot the problems: big country, small shipments. The new year is the right time to implement a process of upgrading your distributor network to a partner more aligned with your business goals. Listed below are key action steps.



- ✓ Secure agreement from management to change distributors
- ✓ Review your original distributor contract
- ✓ Send official letter to distributor recapping disappointing results
- ✓ Obtain current distributor price calculation
- ✓ Document and monitor inventory in the system, by SKU
- ✓ Watch account receivables and bill-backs
- ✓ Confirm in writing 2022 spending and promotion plan
- ✓ Interview and pre-select an alternate distributor
- ✓ Establish realistic transition timeline with new distributor
- ✓ Advise old distributor of change in person

A Gentle Approach

Changing distributors is never easy, because we usually like the people involved. Best approach is to accept part of the blame for the failed relationship. Provide the old distributor a believable sound byte that he can repeat to maintain dignity in the marketplace: i.e. brand owner was looking for a distributor with more foodservice or small shop coverage. In the case of a long term partner (5 years or more), it may be appropriate to offer a lump sum goodwill payment, payable 90 days after transition in return for their cooperation. The good news is that a new distributor will emerge as motivated partner, anxious to take a "fresh look at old challenges" and deliver on their commitment to you.

10 Step Distributor Search Process

- 1. Determine Brand Ambition for Country Will your brand be a category leader, player, or niche participant?
- 2. Establish Distributor Selection Criteria Big brand distributor, category specialist, or smaller entrepreneur?
- 3. Create a Pool of Candidates
 Export Solutions' database tracks
 9,200 distributors in 96 countries.
- 4. Determine Candidate's Preliminary Interest Level
 Send introductory email, followed by phone call within 48 hours.
- 5. Organize Introductory Web Interview Key Facts: Sales turnover, # employees, companies handled.
- in Candidate's Office
 4-6 weeks lead time. 2 hour meetings.
 Send advance agenda.

6. Schedule Distributor Interview

7. Independent Store Checks
Provides category insights and real distributor
performance for current brands handled.



- 8. Interview Preparation: Scorecard, Samples, Your Presentation, Key Questions Export Solutions' templates: Assessment Scorecard & Ten Questions for Every Interview
- 9. Distributor Interviews Target 3 Candidates
 Review capabilities, warehouse and interest
 in your brand.
- 10. Cooperation Model
 What is the plan? Year one plan, pricing calculation, and timeline.

Looking for Good Distributors?

Export Solutions' database covers 9,200 distributors in 96 countries. www.exportsolutions.com



Distributor Types: Different Experts for Different Situations

All distributors are not created equally! Most exporters recognize obvious differences based upon the size of distributor and breadth of service offering. Export Solutions has identified six common types of distributor business models. Global brands maintain a mix of distributor relationships. Some partnerships are new while others have evolved for thirty years or more. With time, requirements for servicing our industry have changed. While some distributors have remained generalists, handling many brands and channels. Others elected to focus against a specific market segment. Which model delivers the best result for your brand?

Distributor Types: Different Experts for Different Situations				
Distributor Type	Model	Application		
Big Brand Distributor	Large Distributors. Handles # 1 or # 2 brands. Multiple categories/channels.	Outsourcing solution. Option for Latin America, Middle East, Asia, Europe (excluding large countries)		
Category Expert	Dedicated to one category	Specialists for Confectionery, Frozen, OTC, Beverages, Natural Foods, Dairy, Beauty		
Channel Expert	Dedicated to one channel	Specialists for Foodservice, "small shops," or Pharmacy channels		
Country Expert	Represents brands exclusively from one country/region	Specialist for Brands from USA, UK, Germany, Asia, Italy, or Spain		
Fine Food Importer	Represents leading international gourmet/niche brands.	Handles brands like Tabasco, Maille, Bonne Maman, Twinings, Bahlsen, Ryvita		
Niche Entrepreneur	Small distributor. Willing to pioneer new brands with limited marketing support	Option for small brands or countries where brand does not want to invest.		

Big Brand Distributors

Large distributors supply an economical alternative for leading brand manufacturers versus operating their own subsidiary. Normally, they handle multiple categories and offer critical mass. A potential issue is the struggle for attention among brands all vying for focus from one sales team.

Category Expert

Buyers value partners that serve as category experts who can share insights and innovation for the sector. Distributors dedicated to one sector provide logistics efficiencies and capability to share best practices from complimentary products. Managing product conflicts is a frequent problem with distributors concentrated on only one category.

Channel Expert

Many distributors built their business platform centered on servicing the supermarket channel. Incremental growth today is dependent on penetrating underserved channels such as foodservice, small shops, or pharmacy. In larger countries, it's possible to maintain one organizational approach for supermarkets

and then appoint a specialist for a different channel. Alternate channels normally feature smaller store footprints which can provide a barrier to entry for all but the leading brands.

Country Expert

Some distributors have created viable businesses as the source for brands from one country. These distributors supply brands to consumers "homesick" for their favorite brands at a premium price. A benefit with this option is the distributor who can consolidate shipments from one country and is connected with the retailers and consumers for this "expat" segment. This approach works well for niche products or brands focused on availability without marketing investment.

Fine Food Importer

Food enthusiasts everywhere are passionate about the gourmet experience. Fine dining restaurants are dependent on unique products and ingredients from around the world. The classic fine food importer fulfills this role. Fine Food importers seek brands of the highest quality, with unique attributes and

reputation. Not an option for commodities or "me-too" type products.

Niche Entrepreneur

Pioneering a brand with no existing sales is tough in any country. While many brands would prefer partnering with a prestigious specialist, the reality is that a smaller distributor may be your best option to start. Niche entrepreneurs are hungry and flexible to work without significant resources supplied by the brand. It is important to calibrate your expectations when working with a niche entrepreneur and conduct due diligence on their financial situation.

Evaluate Your Current Distributor Mix


A valuable exercise is to evaluate your current roster of distributors "by type". Which models are delivering superior results? Which models are lagging behind? Are there any universal conclusions which may apply when you expand to new markets or considering a distributor change? One type does not fit all scenarios. However, it is important to segment your partners and understand the inherent strengths and issues with different types of distributor partners.

Distributor Selection Road Map

Most companies maintain diverse distributor networks: A mix of large and small distributors, category specialists, and those focusing on brands from your home country. Export Solutions recommends performing a distributor model analysis of your current distributors to determine which type of distributor is delivering "Best in Class" results. An important consideration is your brand ambition and investment level for a country when evaluating distributor performance. The results of your distributor model assessment can be used to guide new distributor selection or upgrade your current distributor network. Export Solutions can help!

Brand Ambition				
Country Importance	Strategic	Priority	Opportunistic	
Brand Market Share Objective	Leader	Player	Niche	
Brand Investment Model	Mass Marketing	10% of Sales	Dead Net Price	
Distributor Selection Criteria				
Preferred Distributor Size	Large	Medium	Small	
Channel Specialization	Supermarkets	Foodservice	Pharmacy	
Category Specialization	All Food	Confectionery & Snack	Beverage	
	Gourmet	Natural Food	Health & Beauty	
	Ethnic Food	Frozen/Chilled	Household/Non Food	
Country Specialization	USA	France	Germany	
	Italy	Spain	United Kingdom	
	Asia	Latin America	Middle East	
Benchmark Brands (examples)	Pringles	Barilla	Tabasco	

Export Passport



Strategic Export Development Program



Distributor Search Challenge



- Some distributors are too big...
- Other distributors are too small!

Export Passport identifies Prime Prospect distributors that represent the Right Fit

Exporter Classification*

Туре	Description	Export Profile
10	Multinational	Strong market share everywhere across multiple categories.
9	Global	Multinational. Mix of leading countries and niche participation.
8	Category Champion	One core mass category. Strong performance globally.
7	Icon	Well known, niche leader. Global availability. Example: Tabasco.
6	Regional Leader	Strong share across one continent/region. Some export success.
5	National Hero	National treasure, #1 brand. Exports to homesick expats, tourists.
4	Player	Respectable share in home country. Opportunistic exports.
3	Participant	"Me too" product. Opportunistic exports. "Trader" / private label.
2	Challenger	Innovator. Some listings in home country. New to export.
1	Start-up	Trying to get traction in home country. Export "dreamer."

^{*}Export Solutions' classification system

Distributor Classification*

Stars	Title	Description	Prime Prospects
****	Champion	Massive distributor. Handles multinational/#1 brands across many categories.	Brand leaders. \$\$\$ marketing budgets. Exporter types: 6-10
***	Captain	Category Captain. Handles leading brands in one segment.	Category innovators/leaders. \$\$ marketing budgets. Exporter types: 5-9
***	Player	Mid-size distributor. Handles #2/3 brands or niche leaders across many categories.	Differentiated, premium brands. \$-\$\$ marketing budgets. Exporter types: 4-7
**	Participant	Respected local. Diversified product portfolio. Results equal to investment.	Flexible, challenger brands. \$ marketing budget. Exporter types: 2-4
*	Pioneer	Small distributor. Entrepreneurial, open to innovative new companies.	Start-up brands. "Pay as you go" marketing. Exporter types: 1-3

^{*}Export Solutions' classification system

Need more information? Visit www.exportsolutions.com.

We've Got You Covered!

Distributor Database Coverage

Confectionery & Snack: 2,713 Distributors

Ambient Beverage: 1,691 Distributors

Gourmet & Ethnic Foods 3,276 Distributors



USA Importer/Distributor: 598 Distributors

Latin America 1,574 Distributors Europe 3,139 Distributors

9,200 distributors – 96 Countries

Subscribe now at www.exportsolutions.com

"Spend time Selling to Distributors versus Searching for Distributors"

Export Distributor Data Sheet:__

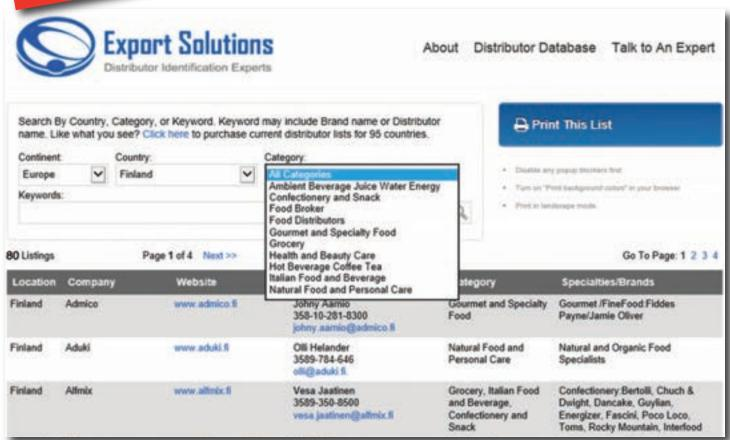
(Distributor Name)

Key Contact:		Telephone:			
Web Site:		Email:			
Annual Sales:		Total Employees:			
Employees, by Function:					
Key Account Sales	Logistics	Marketing	Merchandising		
Company Owned Warehou	use:	Yes	No		
If Yes	Warehouse Size:	Location:			
Channel Coverage (percen	nt sales by channel):				
Supermarket	Convenience	Foodservice	Other		
Top Five Manufacturer Clie	ents:				
Company Name	Brands Re	presented	Years Service		
1					
2					
3					
4					
5					
Manufacturer references:					
Company Name	Contact Name	Contact Telephone	Contact Email		
1					
2					
3					
Why are you interested in	Why are you interested in distributing our brand?				
Why is your company the best candidate to represent our brand in the market?					
Feel free to attach your company credentials presentation.					
recrired to attach your company creachtais presentation.					

Export Solutions recommends creating your own one page Export Distributor fact sheet template. Insist that all candidates complete the template 100 percent prior to a phone interview or trade show meeting. Pay particular attention to the annual sales number, brands represented and manufacturer references. Qualified candidates will enthusiastically complete these sections. "Pretenders" or time wasters will leave these sections blank or disappear saving you time and money!



Distributor Search Made Simple



Search by Country

Coverage: 96 countries and 9,200 distributors

Search By Category

Confectionery & Snack

Gourmet/Ethnic Foods

Beverage (Ambient & Hot)

USA, German, UK, Italian Food Health & Beauty

Search by Brand Name

Tracking Distributors for more than 300 of the world's most famous brands.

Combo Search

Example 1: Who are Beverage Distributors in Germany?

Example 2: Who is the Pringles Distributor in Saudi Arabia?

ORDER NOW!

www.exportsolutions.com

Contacting New Distributor Candidates – Best Practices

Every export manger has performed the time consuming function of reaching out to potential distributor candidates in a new country. The process is usually successful, but requires patience and perseverance. Top distributors are overwhelmed with new representation inquiries. These requests must compete for attention with the hundreds of emails in the distributors inbox from his existing brands. Export Solutions has worked on more than 300 distributor search projects across 96 countries. Below are our Best Practices for contacting new distributors.

Email Plus Phone Call

Email candidates a short, fact based, note. You may receive an immediate response from a few hungry and motivated candidates. More likely scenario is the need for an immediate phone follow-up. Work with the contact's assistant to schedule a phone meeting or ask to speak with the person in charge of "important new business" projects. Periodically, I will also contact a distributor through LinkedIn, as that often routes through a different email address. Lack of response after several attempts means that the distributor is not interested. On the other hand, you must persevere as frequently the boss may be busy or not glued to email like the rest of us.

Avoid Mass Mailing

Distributors recognize an email blast from miles away, guaranteeing a low response rate. Better to send a personal email, mentioning the contact's name, how you found him and your rationale for contact. i.e. "we are looking for a partner with a strong track record building other USA brands." Target distributors which may be a good fit based upon your investment level and brand ambitions. For example, large power distributors prefer brands with strong marketing plans, while smaller distributors appear more open to pioneering promising new products without giant spending budgets.

Company Credentials Information

Do not bombard a candidate with attachments and PDFs of lovely brochures prepared by an ad agency. First, many people automatically delete emails with attachments from people they don't know. Send PowerPoints and project details only after you have established contact.

What Distributors Want to Know

Distributors want to know who you are: what is the size of your company, brand USP (why are you different?) international success, and plans (investment strategy) for their market. Distributors' mindset is to quickly calculate how much money they can make representing your brand and how tough will it be to sell to their customers!

Market Visit

Distributor response will be improved if you request an introductory meeting at their office. This demonstrates that you are serious about the project and interested in brand building, not just

selling a few containers. Try to visit at least three distributors on your trip, more if it is a large country or you anticipate a "tough sell." Schedule your visit at least 6-8 weeks in advance to guarantee distributor availability.

Distributor Search Guide – Export Solutions

Export Solutions' web site contains a free Distributor Search Guide. This guide is jammed with strategies, ideas, and templates to guide each step of the distributor search process. Export Solutions completes distributor search projects for leading brands worldwide.

Sample Introductory Email Subject: New Business Opportunity – CerealCo* – USA

Dear Alexander:

CerealCo is a popular cereal brand from the USA. Founded in 1960, 2022 sales will exceed \$300 million dollars. Our point of difference is that CerealCo offers high quality gluten-free and organic cereals popular with many modern consumers. CerealCo exports to 25 countries, including several in Asia.

We are now beginning the process of considering partners for Indonesia. I understand that you have a successful track record building other well known USA grocery brands. Can we arrange an introductory phone meeting for Wednesday at 900 am? I am based in Atlanta, Georgia, -12 hours versus Jakarta.

For more information, visit our web site at www.cerealco.com

Kind regards,

Greg Seminara

Export Manager

gseminara@exportsolutions.com

(001)-404-255-8387

*Note: CerealCo is a fictitious company. Any resemblance to an actual cereal company is coincidental.

Company Fact Sheet (add your logo) CerealCo* Summary – Indonesia Example

Annual Sales:

\$300 million US dollars in 2022

History:

CerealCo founded in 1960...62 years old

Core Product Portfolio:

Breakfast Cereals - "Leader in Organic/Gluten-Free Cereals"

Web Site:

www.cerealco.com

International Overview:

Direct sales to 25+ countries. Indirect sales to 50+ countries. 2021 International sales + 25%!

Southeast Asia Status:

CerealCo products available across Asia through a hybrid model of partnerships, distributors and indirect sales through USA consolidators. Current net sales of roughly \$2 million dollars in Asia Pacific.

CerealCo Objective:

Align with a distributor with strong brand building capabilities.

Develop a collaborative plan to grow business to comparable levels to of our successful business in other Asia Pacific countries.

August Market Visit

CerealCo will visit Jakarta the week of August 1.

We will visit stores and meet potential partners to discuss CerealCo plans.

*Note: CerealCo is a fictitious company. Any resemblance to an actual cereal company is coincidental.

Best Practices – Contacting New Distributors			
	Do	Don't	
Email Content	Short introductory email. Company facts plus web link.	Lengthy email with generic claims on "why your brand is the best"	
Email Delivery	Send on Monday. Distributor has week to review	Send on Friday. Email lost over the weekend.	
Email Timing	Should arrive to distributor at 2:00 pm his time. After the "morning rush".	8:00 am/9:00 am emails are reviewed quickly and deleted	
Phone Contact	Start calling 24 hours after initial email.	Wait a week to call.	
Attachments	No attachments on first email. Web link only.	Send PowerPoints or pricing on first email	
Follow-Up	Constantly, if you believe it's a good candidate.	Wait for distributor to contact you	
In Country Meeting	Best opportunity to review your brand proposition.	Create relationship without market visit.	

Export Express

Agenda: New Distributor Interview

1. Distributor Capability

History, organizational model, coverage, Companies represented.

2. Category Insights

Distributor observations and analysis of your category? Category sales data? Store check photos?
Gaps? Recommendations?

3. Success Story

Request example using a brand of similar size to your brand. Success story could be "Pioneering a New Brand" or "Taking an Existing Brand" to a higher level of sales.

4. Distributor Cost to Serve

General model of financial cost to serve the market. Retailer costs for listing fees, trade promotion plus everyday category margin. Distributor margin estimate and services included in margin.

5. Warehouse Visit

Check companies represented and inventory, by brand, for accurate view.

6. Year 1 Action Plan

If distributor hired, what would be their Year 1 action plan?
Note: More relevant for existing brand looking to grow.



7. Brand Owners:

Company Credentials Presentation

Company History, product portfolio, point of difference.
Share product samples.

8. Brand Owners: Status/Plans for Country

Brand Ambition for the country. Current distribution levels and pricing. Planned investment level.

9. Next Steps

Determine mutual interest level. Establish timeline, point person for distributor and brand owner. Prepare category review, year I plan, and price calculation model.

Looking for Good Distributors?

Export Solutions' database covers 9,200 distributors in 96 countries. www.exportsolutions.com



10 Questions for Every Distributor Interview

1.Company History

How long have you been in business? Who are the owners? How many direct, "payrolled" employees do you have? Approximate annual sales volume?

2. Company Brand Portfolio

What are your top 10 companies/brands represented? For which channels do you represent each brand? How long have you represented each brand? Can you provide senior level references at each "brand owner"?

3. Key Account Buyers

Who is the buyer for our category at the largest retailers in your market? What other brands do you sell to our buyer? How frequently do you visit each major customer?

4. New Product Launch Success Story

Provide a recent example of a new brand launch success story. Key retailer acceptance? Cost of entry? How long did it take? Key elements of the success strategy?

5. Creative Selling

Provide an example where you took an assigned marketing/brand support budget and created a successful local program. How do you measure success?

6. Retail Servicing

How many full time employees do you have visiting retail stores? Are they located countrywide or just in the capital city? How do you measure a "good store" in terms of brand presence versus a "bad store"? Describe your retail reporting system.

7. People

Who would be our point of first contact? Would our contact also "sell" our brands to major accounts? What other brands is our contact responsible for? How do we insure that we get our fair share of attention from your sales force?



8. Business Planning Model

What would your action plan be if we made an agreement to start with your company? First steps? 90 Day Plan? Reporting?

9. Cost to Serve

How do you model your distributor margin? Range of margin for our brands? Are you open to promotional spending split (50/50)?

10. Enthusiasm for our Company

Why is our brand a good match for your company? Why are you the best partner in the market for our brand? What commitment are you willing to make?

Talk to an Expert

- International Strategy Road Map
- Fix Problem Markets
- Entry Plans
- Find Distributors in 96 Countries
- Export Workshops
- Motivational Meeting Speaker





Contact Greg Seminara at (001)-404-255-8387 to discuss your business development project. www.exportsolutions.com

Export Solutions Distributor Assessment Grid

Criteria (weighting)	Rating	Evaluation Factors
Corporate Credentials 30%		Size, sales force, logistics, # employees. Reputation (reference check existing brands). National coverage. Multi-channel coverage.
Category Expertise 20%		Sells brands in my category. Shelf space for existing brands. Current brands selling to target retailer. Category analysis and insights.
Brand Building 15%		Ideas to build or launch my brand? Marketing plan, cost, timing. Success stories.
Cost to Serve 15%		Fair, transparent model relative to size of business, brand investment, and work required.
Enthusiasm for My Brand 20%		Advance preparation, CEO involvement. Follow-up on commitments. Alignment with your vision.
X Factors: People, Admin., Professionalism, etc. +/-		CPG/FMCG background for leaders. Efficiency of scheduling meeting. Office environment. Do you enjoy the people?



Rating System

Rating	Score
Excellent	5
Very Good	4
Average	3
Fair	2
Poor	1



Contact Greg Seminara at (001)-404-255-8387 to discuss your distributor search project.

www.exportsolutions.com

Your Partners: Brand Builders vs. Buyers?

	Distributor	Trader	Buyer
Services	Brand Builder of third party brands	Buys and sells products	Purchases direct for supermarkets
Joint Business Plan	Core	No	No
Retail Merchandising	Yes	No	Shelf stocking only
Consumer Promotion	Yes	No	Price reduction only
Focus	Brand Building	Short Term Profit	Lower prices through Direct purchase
Issues	Many brands needing attention	A local Distributor handles most work	How to sell to other market retailers?

Create Your Own Export Library



🙀 Distributor Search Guide



Export Handbook



Selling to USA Handbook



Distributor Management Guide



Finance & Logistics



Export Treasure Chest My Favorite Templates & Forms



People Power Strong Teams Build Great Brands

All Guides available free at www.exportsolutions.com in the Export Tips section.

Six Steps Before You Hire a New Distributor

- Reference Check with their existing brand owners.
- Store visit to view in-store presence for current brands handled.
- Call at least one retail buyer for a reference check.
- Conduct a credit check through Dun & Bradstreet
- Search local legal records for lawsuits against the company or owner
- Secure independent local legal input to the validity of your contract

Is Your Distributor Best In Class?

	Best in Class Distributor	Average Distributor	
Size	Top 10 Supplier to Retailers.	Top 100 Supplier to Retailers.	
Coverage	Countrywide. Offices outside Capital.	Major retailers only.	
Technology	EDI, Web Portal, Handhelds for sales reps.	Basic desktop capabilities.	
Talent	Management: Multi-national expertise.	"Home grown" talent.	
Channel	Covers all channels and small shops.	Major retailers only.	
Marketing	Full Brand Management services.	Trade promotion only.	
Retail Presence	Dominant presence at retail for distributors brands.	Mixed presence at point of sale.	
Cost to Serve	Competitive, transparent model.	Average cost to serve.	
Logistics	Multiple warehouses. 24 hour delivery.	1 warehouse, 48 hour delivery.	
Results	Results exceed market growth.	Results = market growth.	

10 C's – Cooperation Model

1. Case

Manufacturer supplies a business case confirming brand "aspirations" for the country: Key items in portfolio, estimated base pricing, volume/market share expectations, and investment model.

2. Category Review

Distributor supplies a local review of category competitors, pricing, and merchandising practices.

3. Capabilities

Distributor shares detailed organizational capability and customer coverage. Could include references from existing suppliers represented. An important step when there are two or more candidates under consideration.

4. Commitment and Costs

What is the Year 1 Plan and Forecast? Targeted listings, marketing activities, launch budget and volume estimate associated with the spending plan.

5. Calculation – Value Chain

Line by line, build up from port to retail store shelf. Include currency assumptions.

6. Compliance

Highlight product registration and label requirements. Typical timelines for compliance?



7. Captain of Team

Who will be our day-to-day brand manager or first point of contact? Which senior executive will serve as our "Brand Champion?"

8. Contract

Options include formal contract, letter of understanding, or handshake deal. Begin this process early!

9. Consumer Marketing

What are planned activities to generate consumer trial and repeat purchases? Trade marketing, consumer marketing, social media, etc.

10. Calendar / Close

Distributor supplies a detailed timeline of all activities. When can we expect first order and delivery to support launch? Frequent checkpoint calls or meetings.

Looking for Good Distributors?

Export Solutions' database covers 9,200 distributors in 96 countries. www.exportsolutions.com



Export Strategy Road Map Template

F	Countries Brands Partners
Mission	What are your business ambitions for the time period?
Lessons Learned	What factors have contributed to export success? What situations have led to export disappointments?
20/20 Analysis	What countries represent your top 20% performers? Why? What countries represent your bottom 20% performers? Why?
Core Competencies	What is your competitive advantage? Why is your brand unique versus international competitors?
Big Opportunities	What are the biggest export opportunities for your company?
Low Hanging Fruit	What represent high percentage, profitable opportunities?
Investment	What is your investment model? Marketing, Promotion, People.
Strategic Options	What alternatives are available?
Strategic Plan	One page plan defining Objectives, Goals, Strategy, Measures
Tactics	What activities are required to achieve desired results?
Measures	What are realistic measures and benchmarks?
Markets	Strategic Priority Opportunistic

Strategy questions? Contact Greg Seminara at Export Solutions (001)-404-255-8387

Business Case Template – Brand Owner Request for Information – New Distributor

Activity	Comments	
Brand Owner Profile	 Founding date, headquarter location Annual sales Category, point of difference, international sales 	
Opportunity	 Anticipated Year 1, Year 3, Year 5 revenues Market share aspirations 	
Product Portfolio	Core items from product portfolio	
Retail Price Range	Estimated retail price or premium vs. current category items	
Channels/Customers	Target trade channels, customers	
Marketing Budget	Spending range or percent of salesAny contingencies	
Marketing Activities	 Consumer promotion, sampling, media Trade promotion, listing fees Social media, community engagement 	
Launch Timing	Launch dateRetail availability date	
Information Required	Category Review, Year 1 Business PlanValue Chain, Team MembersTimeline	

Sample Business Case Template- Brand Owner "CerealCo*" Request for Information – New Distributor for CerealCo

Summary

CerealCo was founded in 1960 and is based in Atlanta, Georgia (USA). 2021 sales exceeded \$300 million, including more than \$100 million in export sales to 25 countries outside the USA. CerealCo is a leader in organic/gluten free cereals.

Oppportunity

CerealCo's goal is to achieve retail sales of \$500,000 in year one, growing to \$1 million by year three and \$2 million by year five. Market share objective is 15% of the premium international cereal category. The size of the prize translates to roughly \$1.5 million in distributor sales to retailers and \$1.1 million in Cerealco sales to the distributor by year five.

Product Range

CerealCo offers a complete range of more than 30 organic, gluten free and sugar free cereals. For international markets, our six core items are Organic (Original), Organic with Nuts, Organic Chocolate, Organic with Berries plus Gluten Free, and Sugar Free. All core items available in a 300 gram size.

Retail Price

Approximate retail pricing is equivalent to \$5 US dollars including VAT in local currency. This is consistent with other premium international cereals and approximately a 20% premium to non-organic cereals. Our price list is attached.

Channels/Customers

Our year one focus is on the supermarket and natural foods channels. Initial targets are supermarkets catering to middle and upper income consumers in the major cities. Year three aspiration is to expand to all supermarkets and launch into the foodservice/horeca channel.

Marketing Budget

A provisional year one launch budget of \$50,000 has been established. Ongoing marketing and trade support levels are projected at the rate of 10% of distributor purchase value.

Marketing Activities

Distributor and CerealCo will agree on a joint business plan. Key components will include sampling and introductory price discounts. A limited budget is established for listing fees at leading chains. However, it is CerealCo's preference to offer "free goods" in lieu of a listing fee. Launch plan will include ongoing social media campaign targeted against online communities appreciative of other organic and gluten free products.

Launch Timing

Initial shipment – February. Sales Launch – March. Retail Availability – May. Marketing starts – June.

Information Required

Distributor should supply the following information within three weeks:

- Answers to key questions
- Cereal category review
- Year one business plan proposal
- Value chain: port to retail shelf
- Distributor proposed point of contact for CerealCo
- · Timeline of key activities

*CerealCo is a fictitious company. Any resemblance to an actual cereal company is coincidental.

Need more information? Visit www.exportsolutions.com.

Ten Questions: Developing your Cooperation Model

1. Size of the Prize

What are the distributor's year one and year three volume estimates? How big is the category? Is the category growing?

2. Key Account Listings

What listings can we achieve in year one? Who will be our biggest customers? Will there be differences in retailer acceptance by region or channel?

3. Trade Reaction

What will retailers like about our brand? Any potential barriers? Which retailers will be most challenging?

4. Brand Manager

Who will be our primary point of contact? Experience level? Workload?

5. Marketing Investment

What budget is requested to achieve our mutual shipment objectives? Who pays for marketing costs? Which costs are split?

6. Currency Fluctuation

What assumptions are made in your price calculation? What happens if the currency fluctuates more than 5 percent in either direction? How do you handle price increases?

7. Distributor Margin

What is your distributor margin? What services are included? Any other fees or regular costs if we work together?

8. Trial and Repeat

What strategies are required to generate consumer trial and repeat purchase? What works? How do you conduct post-promotion analysis and measure payout and success?



9.Focus

Where will our company rank in terms of volume contribution to your overall business? How will we secure share of mind during our critical first year?

10. Issues

What are the biggest issues we will face? Barriers to success? What must happen to win?

Talk to an Expert

- International Strategy Road Map
- Fix Problem Markets
- Entry Plans
- Find Distributors in 96 Countries
- Export Workshops
- Motivational Meeting Speaker

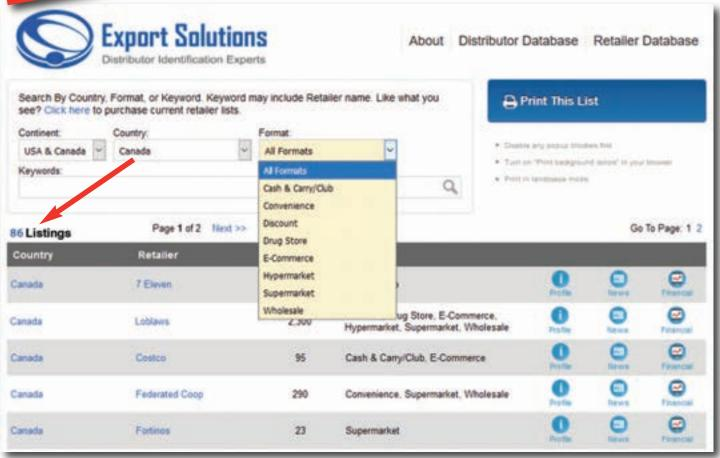




Contact Greg Seminara at (001)-404-255-8387 to discuss your business development project. www.exportsolutions.com



Retailer Search Made Simple Canada Example



Search by Country

Coverage: 96 countries and 2,700 retailers

Search By Format

Supermarket

Convenience

Drug Store

Natural Food

Club, Cash & Carry

Search by Retailer Name

Supplying profiles, store counts, formats, news and info for Top 100 international retailers plus all overseas branches

Combo Search

Example 1: Who are supermarket retailers in Canada?

Example 2: How many stores does Loblaws operate by banner, in Canada?

ORDER NOW!

FAQ's – Retailer Database

Why did you create the retailer database?

Export managers dedicate a lot of time to researching countries, retailers and preparing business plans. A standard KPI measure is tracking product listings for key customers. I believe that our industry could benefit from a global retailer database to instantly locate retailers and their store counts in 96 countries. The retailer database is a logical extension of our leading distributor database which has helped more than 3,000 companies build export sales during the last 10 years.

What is your geographic coverage?

96 of top 100 GDP countries worldwide. This includes most Asian, Middle Eastern, and European countries. Our database covers every country in the Americas. In Africa, we cover South Africa.

What is your format coverage?

Excellent coverage of chain supermarkets, hypermarkets, clubs, cash and carry, and convenience formats. Solid initial coverage of drug stores, natural food stores, and e-commerce channels. Our database does not cover DIY/hardware, toy, office, liquor, or sporting goods channels.

Retailer database: featured info

Profile – Retailers profile and link to their internet home page.

Formats – Retailer's stores segmented by format and banner.

We track supermarkets, hypermarkets, cash and carry, convenience stores, discounters, drug stores, natural food stores, and e-commerce retailers.

News – Latest retailers' news. In some cases (Asia), we substitute a link to the retailer's latest promotional flyer.

Financial – Many leading retailers are publicly traded. A link is provided to their latest financial results. We do not offer estimated financial information for privately held or family owned retailers.

How is your coverage of global retailers?

We offer total coverage for top 100 global retailers. This includes all of their branches and banners. Searchable! Use filters to research Walmart, Costco, Carrefour, Tesco, Metro, Casino presence by country. Database covers retailer's total store outlets as well as a breakout by banner and format.



What can I use the retailer database info for?

- Obtain an instant snapshot of an average of 24 retailers per country for 96 countries.
- Track presence of global retailers like Walmart, Carrefour, and Metro AG.
- Create country specific listing maps where distributors measure brand authorization by retailer.
- Conduct home office based international category reviews and price checks from retailers' e-commerce sites (not all retailers).
- Prepare annual reviews and reports with up-to-date information on leading retailers and channels.

Searchable

The database offers filters allowing you to search by country, format, or retailer name. You can also use a combination of filters for your research.

Can I get a free sample of the retailer database? Sure! Check www.exportsolutions.com for a

Sure! Check www.exportsolutions.com for a complete profile of United Kingdom retailers.

Do you provide retailer's annual sales or market share information?

Accurate annual sales information is available through the financial link for publicly traded companies. We do not provide estimated financial information for privately held and family owned retailers. Channel blurring occurs between supermarket, convenience, e-commerce, and even natural food operators. We do not provide market share due to difficulty to accurately isolate and define channel market share information, particularly with so many privately held retailers.

How accurate is the retailer data?

Export Solutions' retailer database is updated weekly, so information is highly accurate. Retailer names, web sites, and formats rarely change. This makes the database 99% accurate at the company level. New stores open every day, resulting in store counts that may be 95% accurate. We intend to update store counts on a regular basis.

How much does retailer database access cost?

An annual subscription to the retailer database is \$975. This supplies one year, unlimited access to more than 2,700 retailers in 96 countries. Special offers available for our distributor database customers. Note: special pricing for government trade organizations.

How do I access the retailer database?

Visit www.exportsolutions.com and click the retailer database page. You can place a subscription or individual continent (i.e., Europe) into a shopping cart. Register and check out via credit card. The process takes two minutes and we automatically send you an invoice.

About Export Solutions

Export Solutions was founded in 2004 and is based in Atlanta, Georgia in the USA. Export Solutions serves as a leading provider of business intelligence to the food and consumer goods industries. Our distributor database covers 9,200 distributors in 96 countries and has been used by more than 3,000 clients. Our *Export Express* newsletter has a circulation of 9,900 and is viewed as an important source of insights, strategies, and templates for international development. www.exportsolutions.com.

Exporter Data Sheet

What Distributors want to Know about Your Company

New Business Opportunity: (Company Name/Country)

Key Contact:		Telephone:		
Web Site:		Email:		
	Ownership:			
	Total Employees:			
\$50 million - \$250 million	\$250 million- \$1 billion	\$1 billion +		
10-25%	26-50%	50% +		
scription:	(#1-10, based upo	on Export Solutions' scale)		
Country A:	Country B:	Country C:		
outor's Country:	Yes/No:	Size \$:		
Current Customers (Distributor's Country):				
Listing Fees*: Yes/No	*average \$35 per item,per store			
Dead net price:	10% of sales:	Mass:		
Digital:	Sampling:	360 degree:		
Sales:	Market Share:			
	10-25% scription: Country A: outor's Country: outor's Country): Listing Fees*: Yes/No Dead net price: Digital:	Email: Ownership: Total Employees: \$50 million - \$250 million \$250 million- \$1 billion 10-25% Scription:		

What Distributors Want to Know?

Strong distributors are overwhelmed by calls from brand owners looking for new partners. Distributors assess each opportunity carefully, as any new brand must add incremental sales and profits and not distract from priorities from existing brands handled. What is the "size of the prize" for the distributor?

Assessment Criteria	Facts	Rating (10 = Best)
Your company: size/reputation		
Existing business: sales in distributors country?		
If zero "current sales," what is realistic expectation?		
Brand's USPyour point of difference/innovation?		
Size of investment plan: Marketing and Trade?		
Potential distributor revenues? margin?		
How does the product taste? (or peform)		
How attractive/compliant is the packaging?		
Pricing relative to category?		
Brand success story in an adjacent country?		
Competition intensity in category?		
Brand range complexity? Product shelf life?		
Local market research? Syndicated data?		
Will brand invest in marketing and social media?		
Will this be a tough product to launch?		
Can we grow with the brand owner?		
Your brand: core distributor category or adjacency?		
Will the export manager be good to work with?		
Will we be proud/excited to represent this brand?		
What is the "size of the prize?"		

New Country Launch – How Long It Takes

	Minimum	Typical
Research Distributor Candidates, Schedule Meetings with Lead Time	2 weeks	4-6 weeks
Distributor Meetings	2 days	1 week
Post Meeting Due Diligence	1 week	4-8 weeks
Distributor Appointment	1 week	4-8 weeks
Labeling Compliance	already compliant	12-26 weeks
Product Registration*	1 week	4-12 weeks
Business Plan Development*	1 week	4 weeks
Contract/Agreement*	1 week	4-8 weeks
Initial Order Arrives	3 weeks	4-8 weeks
Key Account Calls	1 week	2-4 weeks
Key Account Acceptance	1 week	4-8 weeks
Retail Placement	2 weeks	4-8 weeks
Marketing Starts	1 week after retail availability	4-8 weeks
Consumer Sales		
Repeat Purchase		
Total	6 Months	One Year

^{*} Some activities may be completed concurrently

Does Your Distributor Network Need A Check Up?



Exporters manage distributor networks extending to 20, 50, 70 countries or more! Every company has a few distributors that under perform. "Under achievers" prevent us from attaining our personal objectives.

Distributor Network Check Up

- Independent assessment from Export Solutions
- Establish methodology for ranking Best in Class distributors and "Laggards"
- Supply strategies for recognizing top distributors and upgrading the bottom performers
- Benchmark external brands from your category
- Practical and "action oriented" approach

Export Solutions Can Help!

- Distributor Network Assessments
- Motivational Speeches
- International Strategy
- Find Distributors in 96 Countries





Contact Greg Seminara at gseminara@exportsolutions.com or (001)-404-255-8387.

www.exportsolutions.com

Foodservice/HORECA Capability Assessment

Assessment Criteria	Capability – Results
Foodservice: Percent of total distributor sales	
Dedicated Foodservice Team? Structure?	
Foodservice Channel Principals (list):	
Refrigerated/Frozen Warehouse/Delivery	
Chef on staff?	
# of Operator Calls (monthly)	
# Foodservice Sales reps. Chef background?	
Foodservice: Percent sales by segment:	
Hotels	
Restaurants: "High End"	
Restaurants: "Quick Serve"	
Catering, Canteens	
Institutions: Hospitals, Schools, Prisons	
Theaters, Stadiums, Theme Parks	
Airlines, Cruise Ships	
Bars, Pubs, Nightclubs	
Foodservice: Top 3 customers	
Trade Show Participation	
Creative Marketing: Menu Ideas?	
Tabletop/"Front of House" presence	
Foodservice Sub-Distributor Partners:	
Nutritionist, Food Technologist?	
Foodservice annual sales growth vs. overall market	

Small Shops (Traditional Trade) – Capability Assessment

Assessment Criteria	Capability – Results
Traditional trade: percent of total distributor sales	
Dedicated traditional trade team? Structure?	
Top 5 principals: traditional trade	
# Vans and DSD trucks? Owned?	
# Traditional trade reps. Exclusive or shared?	
Sales rep. compensation (fixed/variable/bonus)	
Customer coverage, segmentation, frequency	
# Customers invoiced monthly	
Average order size	
# items sold per order	
# calls per day	
How do you establish call priorities?	
Measures/KPI's	
Retail reporting capabilities	
How do you drive traditional trade volume?	
Creative trade marketing ideas?	
Sub-distributors or wholesalers used?	
Cost to serve?	
New item launch process	
Traditional trade growth versus market?	

Distributor Margins & USA Broker Commissions: What's Fair?

Short Answer — Prevailing Rates*	
12-20% Distributor Margin	Leading companies with sizable budgets: consumer marketing and trade promotion
20-30% Distributor Margin	Mid-size companies with some investment: marketing and trade promotion
30-50% Distributor Margin	Niche brands or start-ups with little or no upfront marketing investment
2% USA Broker Commission	Leading companies/brands – full service (HQ sales + retail)
3-5% USA Broker Commission	Average size brands – full service (HQ sales + retail)
5- 10% USA Broker Commission	Niche brands or "start-ups" requiring full service

Distributor margins do not include optional distributor contributor to trade promotion

*Distributor margins and broker commissions can vary based upon local factors such as retail requirements, logistics costs, financing fees, and complexity of servicing a manufacturers business. Contact Export Solutions to discuss typical margins/commissions for a specific country or brand.

Cost to Serve: 5 Factors to Consider

Manufacturers must perform self analysis to understand the costs required to service their business:

- 1. How complex is your product line? One category with 3-5 items is relatively simple to manage. Or is your company in many categories with 50-100 items to sell, inventory, deliver, and merchandise in-store?
- 2. Logistics: Single largest cost for a distributor. Freight and warehouse handling complexity can vary widely by manufacturer. Key factors include product cube, shelf life, sales turnover, and typical order. Temperature controlled logistics usually adds 5-10 points of margin.
- 3. Retail Intensiveness. Certain brands compete in large categories (confectionery/drinks) with fierce competition for shelf space. This demands constant attention by the distributors/brokers sales force on every store visit. Other brands require little ongoing retail attention. In these cases, distributor personnel must simply verify that authorized brand sizes are available at each store.
- 4. Seasonal Brand versus Year-Round Sales? Naturally, it is easier for a distributor to service a brand that has a narrow selling season (Christmas Holiday) than a brand requiring year-round focus.

5. Manufacturer Involvement and Visibility. Does the brand require a dedicated brand manager in the distributor to handle day-to-day activities? How involved is the brand owner? Do you speak to him daily or several times per year? What is the frequency of brand owners request for information/reports and market visits?

Pioneering New Brands is Expensive

Brands new to a country bring no immediate income and are risky for a distributor. As a result, brands requiring pioneering frequently experience higher margins for distributor services. This surcharge is driven by the fact it may take up to a year from start until the distributor derives a meaningful sales level and is paid for his shipments of your new product. Market entry planning can take 3 months, followed by another 3-4 months to sell in to retail availability. Marketing activities begin and may take 2-3 months to generate meaningful sales levels followed by retailer payment 30-90 days later. Thus, a distributor may be investing his organization's resources for one year before he gets paid! In some cases, a manufacturer will offer the distributor or broker a small, monthly fixed retainer fee during the launch planning period. This supplies income for resources allocated before your partner receives payment.

Marketing Investment: How Much and Who Pays?

Brands with a strong financial commitment to marketing should generate higher sales for the distributor. Marketing investments include spending for consumer awareness activities such as advertising and sampling, as well as trade development events such as listing fees, special displays, and in-store campaigns.

Brands with strong marketing budgets typically enjoy lower margin structures. In some cases, the distributors agree to share the marketing costs as part of their margin calculation. This practice may apply to large brands or new products. Distributor sharing of marketing expenses may result in a slightly higher margin, but also in increased accountability, efficiency and a unique sense of partnership.

What is the Size of the Prize?

Margins and commissions represent your partner's "salary." Brands with existing business deliver immediate and reliable cash flow. Most distributors' costs are fixed: sales force, warehouse, management, administration, etc. Brands with current sales deliver incremental profits for the distributor by leveraging the distributors' existing infrastructure. The distributor must offer a competitive margin to attract these brands to deliver a cost savings versus the brands current organizational strategy. Manufacturers with significant existing business are in a strong negotiating position.

Bonus Incentives Versus Scale Discounts

Supplemental compensation schemes may be used to incent distributors/ brokers or to obtain cost savings once certain volume thresholds are reached. One approach is to pay a bonus based upon reaching critical annual sales targets. In other situations, manufacturers may structure margin calculations to receive rebates/margin reductions once business reaches a certain sales level. For example, reduction of margin from 25% to 23% once 3 million in sales are reached, 20% once 5 million in sales are reached. Other plans call for a reduced margin only on levels exceeding the thresholds. For example 25% margin on first one million in sales, 22% margin on sales above one million.

Price Calculation Worksheet

ltem	Amount	Comments
List Price (factory or port)		Compare to your domestic list price? Avoid diverting risk.
Exchange rate		Watch bank rate vs. distributor rate.
Freight (sea, truck or rail)		Target full containers. Consolidation is costly.
Duties		Apply correct Harmonized (HS) code. Confirm Free Trade Agreements.
Customs clearance, insurance		Money and time!
Inland freight: port to distributor		Translate actual costs to case rate. Avoid flat percentage rates.
Landed Cost		
Product Stickering		Select countries.
Listing Fees		Flat fee. One time only. Usually not in calculation.
Marketing fund accrual		Typically, 10-20% of list price. Part of calculation or manufacturers price.
Distributor Margin		Normal range: 15-35%. Depends on size, complexity of brand, services, and "what trade spend is included."
Other Distributor Fees		Should be part of distributor margin. Avoid hidden profit centers.
Price to Retailer		Fair and transparent model. Incentives for large customers, extra performance.
Retailer promotions, incentives, rebates		10–20% depending on the country.
Other Retailer Fees		At times for merchandising or central distribution. Should be allocated from distributor margin.
Retailer Margin		Global average: 28% Range: 15%-45% based upon category, brand.
Sales Tax/VAT		Included in price in many countries. USA sales tax is on top of shelf price.
Consumer shelf price		Everyday prices and promotional prices.

Tactical Exports vs. International Brand Building

What are your realistic aspirations for a country? There is a big difference between tactical exports and strategic brand building. Companies can win in smaller countries with an "export only" strategy. Brand building requires a financial commitment. Either option works. Companies need to align market ambitions with their investment plans.

	Export	Brand Building	
Market Research	None	Local consumption habits	
Product portfolio	Best sellers from home market	Tailored to country/region	
Packaging	Standard packs stickered	Native language	
Factory	Corporate headquarter based	Offshore	
Marketing Investment	Trade marketing only (10 percent of sales?)	TV, 360 marketing 20-30 percent of sales	
Retail Pricing	Premium to super premium	Equal to competitors	
Route to Market	Distributor	Direct team or distributor	
Oversight	Periodic visits	Dedicated country manager	
Market Share Ambitions	Niche	Player	
Complexity	Low	High	
	Export Countries	Brand Building Countries	
	Middle East	USA	
	Caribbean	Western Europe	
	Malta, Cyprus, Portugal	Mexico	
	Central America	China	
	Hong Kong, Singapore	Japan	
	Taiwan	India	
	Nordics	Russia	
	Baltics	Turkey	
	Chile, Peru, Ecuador	Brasil	

Category Review Template* – page 1 (Estimate: Source info from Store Checks, Retailers, Nielsen, Euromonitor)

Category Sales: Total, all channels, all customers						
Retail Value		Wholesale value				
Category Sales: Percen	t by Segment					
Segment A	Segment B	Segment C	Segment D			
Category Sales: Percen	t by Channel					
Supermarket	Convenience	Discount	Pharmacy			
Wholesalers	Cash & Carry	E Commerce	Other			
Category Peak Seasona	lity					
Summer	Winter	Holiday	None			
Category Sales: Top 4 C	ustomers					
Customer 1	Customer 2	Customer 3	Customer 4			
Category Sales: Percen	t National Brand versus I	Private Label				
National Brand	-	Private Label				
Category Sales: Percen	t by Brand					
Brand A	Brand B	Brand C	Brand D			
Category Sales: Percen	t by Region					
Region A	Region B	Region C	Region D			
Category Sales: Market	share (value) Top 4 Brar	nds				
Brand 1	Brand 2	Brand 3	Brand 4			
Category Sales: Market	share (units) Top 4 Bran	ds				
Brand 1	Brand 2	Brand 3	Brand 4			
Category Sales: Top 4 S	KU's/Items					
Item 1	Item 2	Item 3	Item 4			
Category Sales: Top 4 F	Pack Sizes					
Pack Size 1	Pack Size 2	Pack Size 3	Pack Size 4			

^{*}Note: please provide your best estimate

Category Review Template* – page 2

(Estimate: Source info from Store Checks, Retailers, Nielsen, Euromonitor)

Category Size (circ	:le)						
Mass	Standard	Niche					
Category Sales Gro	owth (circle)						
High 10 % +	Average: 3-5 %	Flat	Declining				
Buyer Interest (circ	ile)						
High	Medium	Low					
Category Develop	ment (circle)						
New	High Growth	Mature	Declining				
Retail Prices: Top	15 SKU's/Items at nu	ımber 1 customer					
Item 1	Item 4	Item 7	Item 10	Item 13			
Item 2	Item 5	Item 8	Item 11	Item 14			
Item 3	Item 6	Item 9	Item 12	Item 15			
Shelf Space: Provi	de Photo's/Planogra	ams					
Typical Section Size:	Supermarket	# Items: Average sup	ermarket				
Adjacent Category 1 Adjacent Category 2							
		Merchandising (circle)					
Merchandising (ci	rcle)						
Merchandising (circular Typical Percent Price Reduction	rcle) 10%	20%	30%	Other			
Typical Percent		20% monthly	30% seasonal	Other			
Typical Percent Price Reduction Store Flier	10%						
Typical Percent Price Reduction Store Flier Participation	10% weekly	monthly	seasonal	never			
Typical Percent Price Reduction Store Flier Participation Category displays Special Packs	10% weekly weekly	monthly monthly Pre-Price	seasonal seasonal	never			
Typical Percent Price Reduction Store Flier Participation Category displays Special Packs	10% weekly weekly Bonus Packs incremental category	monthly monthly Pre-Price	seasonal seasonal	never			
Typical Percent Price Reduction Store Flier Participation Category displays Special Packs What activity drives Category Insights: W	10% weekly weekly Bonus Packs incremental category	monthly monthly Pre-Price	seasonal seasonal	never			

^{*}Note: please provide your best estimate

Country Shelf/Pricing Tracker – USA Sample*

*Complete for all countries/retailers

Retailer	Your Brand Share	Share of Shelf	Eye Level (yes or no)	Next to Brand B	Key Item \$2.99	Price Gap vs. Private Label	Comments/Plans
Walmart SC	35%	42%	Yes	No	2.69	+ .50	Shelf review September
Kroger	35%	28%	No	Yes	2.99	+ .30	Increase shelf share to minimum 35%
Albertsons	35%	25%	No	No	3.19	+ .20	Increase shelf share to minimum 35%
Publix	35%	45%	Yes	Yes	2.99	+ .20	Maintain space in new schematic

Country Listing Map – USA Sample*

*Complete for all countries/retailers

Retailer	Stores	SKU 1	SKU 2	SKU 3	SKU 4	SKU 5	Comments/Plans
Walmart SC	3,571	х	х	х			SKU 3 stocked at 2,000 Supercenters
Kroger	2,726	х	х	х	х		Category review November
Albertsons	2,278	х	х	х	х		New shelf set
Publix	1,300	х	х	Х			Present SKU 4: July

Talk to an Expert

- Find Distributors in 96 Countries
- International Strategy Road Map
- Fix Problem Markets
- Next Level Sales Management
- Export Workshops
- Motivational Meeting Speaker





Contact Greg Seminara at (001)-404-255-8387 to discuss your business development project. www.exportsolutions.com

Launch Plan Proposal – Year One*

Brand Objective							
Volume:		Wtd. Distribution: _		Share:			
Consumer Mar							
Activity 1. 2. 3.		Rationale	Cost				
Trade Marketin	g Activities						
Activity 1. 2 3.		Volume	Cost				
Listing Fees							
Customer 1. 2. 3.		# SKUs, Space, Promotion Support		Cost			
Total Year One Volume		Total Year One Co	st	Wtd. Distribution			
Distribution Ac	hieved with Ab	ove Spend Leve	el				
Customer 1. 2. 3.	Stores	% Country	# SKUs	Volume (annual)			

^{*}Feel free to attach other pages to support your recommended launch plan.


Country Experts

Looking for distributors specialized in brands from your country? Search Export Solutions database to find overseas distributors handling food, beverage, and sweets brands from your country.



Subscribe now at www.exportsolutions.com

Create Your Own Export Library





© Export Strategy Guide



Distributor Search Guide



X Export Handbook



Selling to USA Handbook



⚠ Distributor Management Guide



\$\$ Finance & Logistics



300 Tips for **Export Managers**



Idea Guide: New World – New Business



Export Treasure Chest My Favorite Templates & Forms



People Power Strong Teams Build Great Brands



New Distributor Cooperation Model

All guides available free at www.exportsolutions.com.

Looking for a fresh point of view for your next event or training workshop?



Contact Greg Seminara at greg@exportsolutions.com



Exporter Data Sheet

What Distributors want to Know about Your Company

New Business Opportunity: (Company Name/Country)

Key Contact:		Telephone:		
Web Site:		Email:		
Founding Date:		Ownership:		
Annual Sales:		Total Employees:		
0-\$50 million	\$50 million - \$250 million	\$250 million- \$1 billion	\$1 billion +	
% Sales International:				
0-10%	10-25%	26-50%	50% +	
Exporter Classification/De	scription:	(#1-10, based upo	on Export Solutions' scale)	
Core Product Range:				
Unique Selling Point:				
Market Share:				
Home Country: Country A:		Country B:	Country C:	
Current Business in Distrib	outor's Country:	Yes/No:	Size \$:	
Current Customers (Distrik	outor's Country):			
Investment Model:	Listing Fees*: Yes/No	*average \$35 per item,per store		
Trade Promotion Budget:	Dead net price:	10% of sales:	Mass:	
Marketing: Digital:		Sampling:	360 degree:	
Ambition/Size of Prize: Sales:		Market Share:		
Year 1				
Year 2				
Year 3				

Who, What, & Where

Driving export development requires a balance of headquarter resources and people "waking up" in the country they are managing. Export Solutions shares 12 key roles required to partner effectively.

Noted: Export managers create miracles, with one person handling many functions!

Role	Work	Location		
VP/General Manager	 Develop export strategy Obtain resources for team Deliver annual results Headquarters			
New Business Development	Prioritize expansion countriesDue diligence on new partnersClose new business deals	Headquarters		
E-Commerce Manager	 Create e-commerce strategy Develop export tool kit Train distributor teams	Headquarters		
Distributor Management	Establish local prioritiesTrain distributor teamsDistributor customer serviceDeliver annual results	Regional		
Supply Chain Manager	Deliver distributor ordersManage forecastDistributor customer service	Headquarters Regional		
Trainer	 Share best practices Support new launches Company "missionary"	Headquarters		
Digital Marketing Manager	Develop/distribute contentTrain distributor teamsMaintain digital portal	Headquarters		
Trade Marketing Manager	Develop local promotionsFacilitate distributor executionAnalyze results	Regional		
Consumer Marketing Manager	 Develop global strategy Conduct market research Drive new product pipline Headquarters Regional			
Category Analyst	 Analyze Trends Identify opportunities Calibrate "size of prize" Headquarters Regional			
Finance Manager	 Manage risk Monitor receivables, f/x Deliver financial results	Headquarters		
Compliance Coordinator	Facilitate regulatory, registration, trademark, and packaging	Headquarters		

Distributor Capability Assessment Export Solutions established 15 assessment criteria to identify "Best in Class" performers as well as "under

Export Solutions established 15 assessment criteria to identify "Best in Class" performers as well as "under achievers." Many distributor relationships extend 10 years or more. Is your distributor network still a "good fit" for your current business requirements? Template can also be used as New Distributor Reference Check form.

Assessment Criteria	Rating: (10 = Best)
Category Expertise/Critical Mass	
Focus/Time Dedicated to your Business	
Joint Business Plan Development, Execution, Delivery	
Alignment with Brand Owners Vision. Relationship.	
Cost to Serve (fair margin, extra costs)	
Assortment/Shelf Space	
Promotion Creativity, Effectiveness, and Efficiency	
Key Account Relations (Senior level, buyer)	
Leadership/Owner (engaged & committed to us?)	
Brand Manager (seniority, clout,creativity)	
Multi Channel, Multi Regional Coverage	
Financial Stability, Payment Record	
Supply Chain Management & Forecasting	
Problem Solving: rapid response?	
Sales Results versus Budget, Market, Category (CY, PY, 3 Years)	

Export Lessons Learned TemplateWhy are Countries Leading or Lagging?

(Complete based upon your company performance)

	Leading Countries	Lagging Countries
Country Performance: Measure: sales per capita		
Brand Development: Measure: market share		
Biggest Opportunity Countries: Measure: category size/growth		
Promotion Effectiveness: Tactics creating incremental sales		
Distributor Performance: Measure: sales increase, commitment		

Year One Scorecard Example

Brand owners and distributors enter new relationships with great expectations. Most partnerships succeed, but some under deliver leaving both parties disappointed. Export Solutions Year One scorecard helps both parties align on KPI's.

Objective	Goal	Results
Shipments to Distributor		
Distributor Sales to Customers		
Top 5 Customers		
Region: Sales Split by Area		
Channel: Sales Split by Channel		
Market Share		
Listings: Top 5 Customers		
Retail Pricing		
Shelf Positioning		
Shelf Space		
Sampling		
Social Media		
Displays		
Manufacturer Investment		
Brand Manager Performance		

New Channels: Prime Prospects, By Category

Channel	Confectionery	Gourmet Food	Food/Grocery	Beverage	Non Food
E-commerce	Х	Х	Х	Х	х
Meal Kits	х	Х	Х		
Ethnic – "Homesick"	X	Х	Х	Х	
Gift Basket	Х	х	х		
Natural Food	х	Х		Х	
Gourmet, Deli	Х	х		Х	
Liquor	Х			Х	
Farmers Markets	Х	х			
Gift Channel	Х	х			
Toy, Party Stores	Х				х
Movie Theaters	Х				
Hardware, DIY, Office	х			х	х
Duty Free	X	Х		Х	
Fundraising	Х	х			
Theme Parks, Stadiums	X			х	
Airlines	Х				
Butchers, Fishmongers	X	X	X		
Coffee Shops	х			х	
Military	х	Х	Х	Х	х
Department Stores	Х	Х			
Kitchen Supplies	Х	х			х
Dollar, Close Out	х	х	х	Х	х
Discount Clothing (Marshalls, TJ/TK Maxx)	х	Х			

What Makes a Great Distributor CEO?

CEO Assessment	Considerations	Rating: (10 = Best)
Achieves Joint Business Targets	Committed and dependable.	
Dedication to Your Business	Knows details. Visits your HQ.	
Willing to Invest	People, technology, brand building.	
Strong Customer Relations	Senior contacts at top retailers.	
Relationship With Brand Owners	• From export manager to CEO.	
Response Time	Same day to one week?	
Thinks Like A Marketer	Creative, brand building ideas.	
Frequent Visits: Retail Stores	Good grasp of retail conditions.	
Problem Solving	• "Hands on," responsive.	
Compound Annual Growth Rate	• Flat to 10% or more.	
Cost to Serve Transparency	Detailed understanding of costs.	
Celebrates Team Success	Awards, promotions, raises.	
CPG/FMCG Background	Senior level external experience.	
Years of Service	• New to 20 years or more.	
Local Industry Leader	High profile in community.	
Work Ethic	Office time vs. overseas trips?	
Information Technology (IT)	• Invests in "best in class" IT.	
Ethical and Trustworthy	Principled, respected partner.	
Respects Manufacturer's P & L	Sells profitable cases.	
Relationship: Entire Team	Finance, logistics, adminstration.	

Brand Manager AssessmentYour distributor Brand Manager represents your key day to day contact. Successful Brand Managers are good partners and deliver results, not excuses. Is your Brand Manager an experienced veteran or new hire (rookie)?

Assessment Criteria	Rating: (10 = Best)
Years industry / distributor experience	
Years sales/commercial experience	
Reports to owner or senior leadership team	
Workload: dedicated or shared with many brands	
Responsiveness: gets things done quickly!	
Category knowledge: technical, competition	
Analytical skills: shipment trends, Nielsen data	
Problem solving	
Develops creative promotions	
Reports: accurate and on time	
Enthusiasm for your company and the business	
Participation on customer calls, store checks	
Forecast accuracy	
Influence distributor team: focus on your priorities	
Delivers/exceeds shipment objectives	

Analyze: Your Contribution to Distributor Profit

Export Solutions: 20 Factors Driving Distributor Profitability

Assessment Criteria	Considerations	Result	Rating: (10 = Best)
Annual Sales Revenue	Percent total distributor sales		
Annual Margin Generated (\$)	Net sales times gross margin		
Distributor Percent Margin	• 10 percent to 50 percent		
Brand Owner Investment Level	Percent of distributor purchases		
Distributor Margin Re-Investment	Distributor promotion spending		
Category Adjacency	Distributor portfolio synergies		
Brand Market Share	Niche versus market leader		
Payment Terms	• Pre-pay versus 120 day terms		
Safety Stock Requirements	• Two weeks to four months		
Typical Customer Order	One case to full truck		
Shelf Life	Two weeks to five years		
Case Cube / Case Cost	• "Low cube, high case cost best"		
# Brands/Items in Range	• "High sales, fewer items valued"		
Logistics/Storage: Temp?	Ambient versus chilled		
Damage/Expired Goods	• None to 20% of sales		
Category Competition	Niche to highly competitive		
Labor: Battle for Shelf Space	None to intense fight		
Brand Manager	Shared or dedicated		
Admin Requirements	Orders only to multiple reports		
Manufacturer Visit Frequency	Never to weekly		

Field Sales – Coverage Frequency Template

Retailer	#/Stores	Daily	Weekly	Bi-Weekly	Monthly	Never
Sample Chain	200	0	50	100	40	10

Country Listing Map – USA Example*

"Required Template for Every Country"

Retailer	Stores	Sku 1	Sku 2	Sku 3	Sku 4	Sku 5	Comments/Plans
Walmart SC	3,571	х	х	х			Sku 1, 2, 3 stocked at only 2,000 Supercenters
Costco	575					Х	Special sku 5 for Costco
Kroger	2,726	х	х	х	х		Category Review March
Albertsons	2,278	х	х	х			New shelf set
Publix	1,300	х	х	х			BOGO Ad November
Ahold-FL	2,050	х	х	х	х		New sku 4 listing
HEB	355	х	х	х			Category Review March
Meijer	260	Х	х	х	х		Holiday Display Program

^{*}Instructions: List top 10 customers for every country. List all your key SKUs (items).

[&]quot;X" indicates item stocked at customer. Blank space represents a distribution void.

Field Sales – Capability Assessment

Number of sales offices (list locations)	
Total field sales representatives (or merchandisers)	
Number of sales reps outside capital area	
Number of field sales supervisors	
# Full time representatives vs. # part time	
Average years of service: representatives	
Average stores per representative	
# stores visited per day	
Average time spent per store, per day	
Do you have multiple reps visiting each store?	
# SKUs handled per sales rep	
# priorities per store visit	
# sales reps with laptop or tablet	
# sales reps with phone with reporting capability	
Compensation: percent fixed vs. variable?	

Who Is My Team?

Big distributors feature large teams with strong capabilities.

Manufacturers want to know who is their functional contact and how much time do they dedicate to my business?

Function	Distributor Contact	Title	Email	Phone (Mobile)
Senior Management (Owner/MD)				
Marketing Manager				
Sales Manager				
Brand Manager				
Field Sales Manager				
Digital Marketing				
Finance				
Supply Chain				
Purchasing (order placement)				
Accounts Payable				
Compliance/ Registration				
Customer Service Manager				

Logistics-Distributor Capability Scorecard

Many retailers supply their distributors with service level scorecards. Our distributor's performance demonstrates their reputation as a reliable supplier to important customers. Benchmark results vary by country, reflecting unique requirements to serve local customers.

Assessment Criteria	Capability – Results
Warehouse: Distributor owned or outsourced to third party?	
Trucks/vans: Distributor owned? How many, by type?	
Warehouses: Locations, size, pallet positions, temp.controlled?	
Special pack services: Stickering, promo packs, repack?	
Average stock on hand: number weeks supply, by SKU	
Annual inventory turns	
Order lead time: capital city, rural regions	
Minimum order size: cases, value, avg. order size	
Perfect order rate, case fill rate, SKU fill rate	
On time delivery rate	
Monthly orders handled? Unique customers?	
Damaged goods: Percent of sales	
Vendor Managed Inventory (VMI) customers	
Can distributor ship less than case quantities?	
Logistic cost: percent of net invoiced cost	

Where Do You Want to Grow?



Use Export Solutions Database to fill in the Gaps in your Export Coverage Map

